Collective atom-cavity coupling and non-linear dynamics with atoms with multilevel ground states

Elmer Suarez, ¹ Federico Carollo, ² Igor Lesanovsky, ^{2, 3} Beatriz Olmos, ^{2, 3} Philippe W. Courteille, ⁴ and Sebastian Slama ¹

¹Center for Quantum Science and Physikalisches Institut,
Eberhard-Karls Universität Tübingen, Auf der Morgenstelle 14, 72076 Tübingen, Germany
²Institut für Theoretische Physik, Universität Tübingen,
Auf der Morgenstelle 14, 72076 Tübingen, Germany
³School of Physics and Astronomy and Centre for the Mathematics
and Theoretical Physics of Quantum Non-Equilibrium Systems,
The University of Nottingham, Nottingham, NG7 2RD, United Kingdom
⁴Instituto de Física de São Carlos, Centro de pesquisa em óptica é fotônica, Universidade de São Paulo, Brazil
(Dated: March 1, 2023)

We investigate experimentally and theoretically the collective coupling between atoms with multilevel ground state manifolds and an optical cavity mode. In our setup the cavity field optically pumps populations among the ground states. The ensuing dynamics can be conveniently described by means of an effective dynamical atom-cavity coupling strength that depends on the occupation of the individual states and their coupling strengths with the cavity mode. This leads to a dynamical backaction of the atomic populations on the atom-cavity coupling strength which results in a non-exponential relaxation dynamics. We experimentally observe this effect with laser-cooled ⁸⁷Rb atoms, for which we monitor the collective normal-mode splitting in real time. Our results show that the multilevel structure of electronic ground states can significantly alter the relaxation behavior in atom-cavity settings as compared to ensembles of two-level atoms.

I. INTRODUCTION

Many cavity QED experiments focus on implementing ideal toy models by coupling effective two-level atoms to single light modes. However, only few setups have taken the multilevel structure of ground and excited states of realistic atoms into account [1, 2]. In general, the coupling strength depends on the atomic transition coupled to the cavity field. Previous work has exploited this effect to generate spin squeezing of hyperfine ground state levels due to AC Stark shifts that depend on the collective spin [3, 4]. This principle has also been used in the context of the Dicke phase transition including spin-degrees of freedom [5]. Recent work has observed the formation of spin textures [6], spin-dependent interactions [7–9], and ground-state bistability [10]. Despite this progress, collective coupling of atoms with magnetic sublevels in the ground and excited state, illustrated in Fig. 1, is widely unexplored. Here, the coupling strength depends on the individual transitions via their Clebsch-Gordan coefficients, and complex relaxation dynamics to the steady state can arise when sublevel-changing processes (pumping) influence the collective coupling strength [11]. Such complex dynamics has been proposed for dissipative many-body quantum systems with interactions [12–14]. Moreover, superradiance in this kind of system can lead to the population of long-lived dark states, as has been recently proposed in [15].

In this work we investigate the dynamics of an ensemble of atoms with degenerate ground state manifold when coupled to a single-mode cavity (Fig. 1). We derive how the collective coupling strength depends on the popula-

tion of the individual sublevels and experimentally detect the collective atom-cavity coupling strength in real-time. Moreover, we show that the backaction of the coupling strength on the intracavity light field can lead to nonlinear dynamics within the manifold of atomic ground states. This non-linear behavior is exclusively caused by the multilevel structure and is absent in the case of two-level atoms. In particular, it does not require strong pumping nor mechanical backaction, which are well-studied mechanisms that lead to nonlinear dynamics in atom-cavity systems [16, 17].

II. MULTILEVEL COLLECTIVE COUPLING

The hallmark of collective atom-cavity coupling is the observation of a collective normal mode splitting in the light transmitted through the cavity. A number N of atomic two-level systems resonantly coupled to the cavity with coupling constant g_0 splits the cavity transmission into two peaks with separation [18]

$$\Delta_{\text{nms}} = 2g_0 \sqrt{N}. \tag{1}$$

This expression is valid in the weak-field and collective strong coupling regime, where $g_0^2N\gg\Gamma\kappa$, with Γ and κ being the atomic excited state and cavity field decay rate, respectively. Atom number variations can thus influence the transmission through the cavity. We have recently used this effect to detect Rydberg excitation dynamics in the cavity in real-time [19]. Note, that the atom number N is in general an effective atom number that takes the intensity profile of the mode function and the positions of the atoms into account. This can give rise to

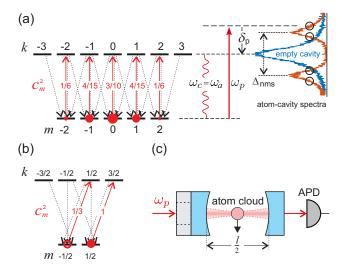


FIG. 1. Multilevel ground state systems coupled to a single mode cavity. (a) In our experiment, the $5S_{1/2}$, F=2 ground states are coupled to the $5P_{3/2}$, F'=3 states by a linearly polarized cavity field driving π -transitions with Clebsch-Gordan coefficients c_m . The measured atom-cavity spectrum indicates the detunings δ_p used in the experiment (black open circles). (b) The model system describes a simpler situation with two ground states used for analytical analysis in Sec. IV. Here, the cavity field drives σ^+ -transitions. The red full dots in (a) and (b) indicate the steady-state occupations, and the red circle in (b) the initial occupation. (c) The sketch of the experiment shows a free falling cloud of cold 87 Rb atoms inside the cavity with round-trip length l, pumped with probe laser frequency ω_p . The transmission is detected on an avalanche photo diode (APD).

optomechanical effects, such as optomechanical cooling, optical instabilities, and phase transitions where atoms are arranged in complex structures [17, 20, 21]. In this work, we consider only weak cavity fields with negligible mechanical backaction and thus treat N as a constant parameter.

The collective character of the normal mode splitting is based on the excitation of a coherent Dicke state at the lower end of the Dicke ladder, where a number $n_{\rm ph} \ll N$ of cavity photons is equally shared among a much bigger number N of atoms [22–24]. Here, we assume that initially the atomic population is spread over a number $n_{\rm gs}$ of independent ground states. Each ground state is coupled by the cavity field to an individual excited state, as shown in Fig. 1(a) for the Rb $5S_{1/2}$, F=2to $5P_{3/2}$, F'=3 transition. The cavity field is pumped by an external laser field with rate η , and frequency ω_p , detuned from the atom transition frequency ω_a and cavity resonance frequency ω_c by $\Delta_{a,c} = \omega_p - \omega_{a,c}$ respectively. In our experiment, the probe laser detuning is $2\pi\delta_p = \Delta_a = \Delta_c$ and the linearly polarized cavity field couples only states with $\Delta m = 0$, but similar models can be derived for any transition and polarization state. An example with circularly polarized light is shown in Fig. 1(b), where only $\Delta m = +1$ transitions are driven.

For each ground state $|g, m\rangle$, a single coupling constant g_m can be defined by

$$g_m = \mu_m \sqrt{\frac{\omega_a}{\hbar \varepsilon_0 V_{\text{mode}}}},\tag{2}$$

with cavity mode volume $V_{\rm mode}$. The dipole matrix element μ_m of the corresponding transition can be expressed as $\mu_m = \mu_{\rm red} c_m$, with reduced dipole matrix element $\mu_{\rm red}$ and Clebsch-Gordan coefficient c_m [25]. Thus the individual coupling constants are proportional to the Clebsch-Gordan coefficients of the corresponding transition, i.e.

$$g_m = g_0 c_m, (3)$$

with g_0 defined by (2) and (3).

In order to identify how the normal mode splitting behaves in the multilevel case, the usual atom-cavity Hamilton operator [18] is extended to

$$\hat{H} = \hat{H}_0 + \hbar \sum_{j=1}^{N} \sum_{m} g_m (i \hat{a}^{\dagger} \hat{\sigma}_{jm} + h.c.), \tag{4}$$

where m runs over the magnetic quantum number of each ground state, \hat{a}^{\dagger} and \hat{a} are the bosonic raising and lowering operators of the cavity field, and $\hat{\sigma}_{jm} = |g,m\rangle_j \langle e,m'|$ is the dipole operator for the transition driven by the cavity only, i.e. m' = m and $m' = m \pm 1$ for a linearly and circularly polarized cavity field, respectively. The first term of the Hamiltonian,

$$\hat{H}_0 = -\hbar \Delta_a \sum_{j,m} \hat{\sigma}_{jm}^{\dagger} \hat{\sigma}_{jm} - \hbar \Delta_c \hat{a}^{\dagger} \hat{a} + i\hbar \eta (\hat{a}^{\dagger} - \hat{a}) \quad (5)$$

is the uncoupled Hamiltonian of the atoms and the cavity field. The second term of (4) describes the coherent coupling of atom j in state m and the cavity field. Here, having neglected the position dependence $e^{-i\vec{k}\cdot\vec{r}_j}$ of the atoms, we assume that all atoms are placed at the positions of maximum coupling strength. Other atomic density distributions can be considered in the weak-field limit by introducing an effective atom number [17].

Including the atomic and cavity field decay, the dynamics of the system is described by the master equation

$$\dot{\rho} = -\frac{i}{\hbar} [\hat{H}, \rho]$$

$$+ \Gamma \sum_{j,m} \sum_{k=m-1}^{m+1} \left(\hat{L}_{mk}^{j} \rho \hat{L}_{mk}^{j\dagger} - \frac{1}{2} \left\{ \hat{L}_{mk}^{j\dagger} \hat{L}_{mk}^{j}, \rho \right\} \right)$$

$$+ 2\kappa \left(\hat{a} \rho \hat{a}^{\dagger} - \frac{1}{2} \left\{ \hat{a}^{\dagger} \hat{a}, \rho \right\} \right).$$

$$(6)$$

Note, that unlike in the atom-cavity coupling where each ground state is coupled to a single excited state depending on the chosen cavity field polarization, the spontaneous decay couples all allowed dipole transitions. This is well justified when the spontaneous emission is not

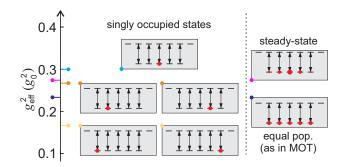


FIG. 2. Effective coupling strength. $g_{\rm eff}^2$ in units of the coupling constant for various ground-state populations with cavity-driven π -transitions. The effective coupling strength of the steady-state is larger than that of the state with equal populations.

influenced by the presence of the cavity whose Purcell factor is small [26]. Hence, the spontaneous decay jump operators for the atom j reads

$$\hat{L}_{mk}^{j} = \sqrt{\beta_{m}^{k}} \left| g, m \right\rangle_{j} \left\langle e, k \right|, \tag{7}$$

where the factors β_m^k describe the branching ratio of the decay probability from the excited state $|e,k\rangle$ to the ground state $|g,m\rangle$. The equations of motion for the expectation values of the cavity and atomic operators can be derived from Eqns. (4)–(7). Neglecting atom-photon correlations, i.e. making a meanfield approximation, the equations read

$$\dot{a} = -(\kappa - i\Delta_c)a + \sum_{j,m} g_m \sigma_{jm} + \eta \tag{8}$$

$$\dot{\sigma}_{jm} = -\left(\frac{\Gamma}{2} - i\Delta_a\right)\sigma_{jm} + g_m \sigma_{jm}^z a \tag{9}$$

$$\dot{P}_{jm} = -\Gamma \rho_{jm'}^{ee} + \Gamma \sum_{k=m-1}^{m+1} \beta_m^k \rho_{jk}^{ee}$$
 (10)

$$\dot{\rho}_{jm'}^{ee} = -\Gamma \rho_{jm'}^{ee} - g_m \left(a \sigma_{jm}^{\dagger} + a^* \sigma_{jm} \right). \tag{11}$$

Here, we have introduced the quantity $P_{jm}=\rho_{jm}^{gg}+\rho_{jm'}^{ee}$ as the probability that atom j participates in transition $m\to m'$ driven by the cavity, with ρ_{jm}^{gg} and $\rho_{jm'}^{ee}$ being the probability of the j-th atom being in the ground state $|g,m\rangle_j$ and excited state $|e,m'\rangle_j$, respectively. Its values are changed by spontaneous decay with rates $\Gamma\beta_m^k$. The inversion of atom j within transition m is given by $\sigma_{jm}^z=\rho_{jm'}^{ee}-\rho_{jm}^{gg}=2\rho_{jm'}^{ee}-P_{jm}$. We assume that all atoms participating in transition

We assume that all atoms participating in transition $m \to m'$ follow the same internal dynamics, such that $\sigma_{jm} = \sigma_{j'm} \equiv \sigma_m$, $P_{jm} = P_{j'm} \equiv P_m$, and $\rho_{jm'}^{ee} = \rho_{j'm'}^{ee} \equiv \rho_{m'}^{ee}$. Thus, Eqns. (8)–(11) form a set of only $3n_{\rm gs} + 1$ differential equations, compared to the full set of $3Nn_{\rm gs} + 1$ equations. The steady-state solution of the intracavity power obtained from Eqns. (8)–(11) within the

weak-field approximation (assuming that in the steady-state $\rho_{m'}^{ee}=0$ for all m') is given by

$$|a|^{2} = \frac{\left(\frac{\Gamma^{2}}{4} + \Delta_{a}^{2}\right)\eta^{2}}{N^{2}g_{\text{eff}}^{4} + Ng_{\text{eff}}^{2}\left(\Gamma\kappa - 2\Delta_{a}\Delta_{c}\right) + \left(\frac{\Gamma^{2}}{4} + \Delta_{a}^{2}\right)\left(\kappa^{2} + \Delta_{c}^{2}\right)},\tag{12}$$

with the effective coupling strength

$$g_{\text{eff}}^2 = g_0^2 \sum_m c_m^2 P_m.$$
 (13)

Note, that g_{eff} , like P_m , is in general a time-dependent quantity. As the individual Clebsch-Gordan coefficients are typically different for different transitions, the effective coupling strength depends on the population of the individual ground state levels. So does the size of the normal mode splitting which is derived from Eq. (12) as

$$\Delta_{\rm nms} = 2g_{\rm eff}\sqrt{N},\tag{14}$$

valid under the same approximations as in Eq. (1). The fact that the normal mode splitting is proportional to \sqrt{N} means that all N atoms contribute to a collective Dicke state. Indeed, the indistinguishable nature of the atoms exchanging photons with the cavity field implies that the atomic ensemble forms a Dicke state. However, in our case, this state is further partitioned following the statistical distribution over the ground state manifold, Eq. (13). The effective coupling strength is plotted in Fig. 2 for various populations including the situation realized in the experiment, where all levels are initially equally populated. We will see in the following section that the effective coupling strength and the normal mode splitting dynamically change when pumping between the ground state levels occurs.

III. EXPERIMENT

In order to detect the dependence of the normal mode splitting on the distribution among different sub-levels, a cold cloud of ⁸⁷Rb atoms is prepared in a magnetooptic trap (MOT) and positioned in the mode volume of a near-confocal multi-mode cavity with round-trip length l=10 cm and finesse $\mathcal{F}=224$, such that the full-width at half-maximum is $\nu_{\text{fwhm}} = 13.4 \text{ MHz}$ [see Fig.1(c)]. The single atom-cavity coupling is $g_0 = 2\pi \times 210$ kHz, further experimental details are given in [19]. Within the MOT, all sublevels of the $5S_{1/2}$, F=2 ground state are assumed to be equally populated. The atoms are then released from the MOT by switching off the MOT lasers and accelerated due to gravity. Simultaneously, the magnetic fields operating the MOT are switched off and, instead, are tuned to compensate the Earth magnetic field. Thus, all Zeeman sublevels are degenerate. The cavity length is stabilized by a far-detuned lock laser such that the cavity is resonant with the atomic transition from the ground to the $5P_{3/2}, F' = 3$ excited state. In order to detect the normal mode splitting, a weak, linearly polarized

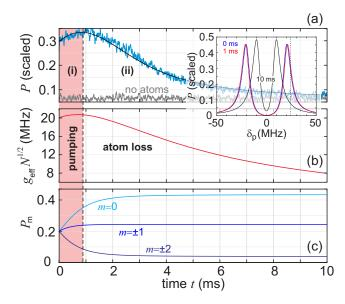


FIG. 3. Measured dynamics. (a) Measured and simulated cavity transmission for probe detuning $\delta_p = +24$ MHz, scaled to the empty cavity maximum of $P_{\rm cav} = 2.4$ nW and an atom number of N=11 200. Two time intervals can be identified, where the signal is mainly dominated by (i) redistribution of atoms among the sub-levels by pumping and (ii) loss of atoms from the cavity. (b) Dynamics of the collectively enhanced effective coupling strength corresponding to the simulation in (a). (c) Time evolution of the populations P_m of the ground state levels, corresponding to the simulation in (a). The inset shows the normal mode spectrum at different times of the dynamics. The dashed vertical line indicates the detuning used in the measurement shown in (a).

probe light field is coupled into the cavity and detected in transmission on an avalanche photodiode. The probe frequency is detuned with respect to the transition by δ_p to the side of the fringe of one of the normal modes, see Fig. 1(a). That way, the transmission detects changes of the normal mode splitting.

The measured transmitted power P is plotted in Fig. 3(a) for a detuning of $\delta_p = +24$ MHz, at which the probe laser is set to the outer slope of the normal mode splitting. We observe that it first increases during time interval (i) and then decreases during (ii). These two regimes can be better understood studying the dynamics obtained by solving the Eqns. (8)-(11). In Fig. 3(a) we find that the transmitted power $P \propto |a|^2$ coincides remarkably well with the measured one. Note, that the intracavity power (empty cavity, on resonance) is fitted to $P_{\rm cav} = 2.4$ nW, agreeing very well with the value of $P_{\rm cav} = 2.7$ nW that we determine from the measured power transmitted through the cavity, with 1.5% transmission of the outcoupling mirror of the cavity. Simulating the dynamics of the effective coupling strength g_{eff}^2 and the population of the ground state levels P_m [Figs. 3(b) and (c), respectively], we can see that the signal is dominated in the regime (i) by the change in the effective coupling strength due to a redistribution of

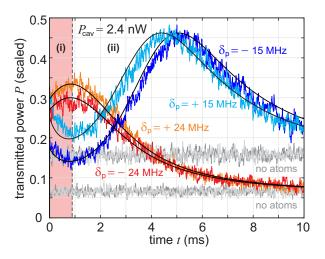


FIG. 4. Detuning-dependent transmitted power. Measured and simulated cavity transmission as explained in Fig. 3(a) for different values of δ_p . Measurements are averages over 10 single tracks. Fitted atom numbers are $N_{-24\mathrm{MHz}}=10\,600,\ N_{-15\mathrm{MHz}}=9\,200,\ N_{+15\mathrm{MHz}}=10\,500,$ and $N_{+24\mathrm{MHz}}=11\,200$ for the corresponding detunings δ_p , consistent with the typical atoms number determined from the normal mode splitting. The fitted intracavity power $P_{\mathrm{cav}}=2.4\ \mathrm{nW}$ is equal for all curves.

the populations. Pumping with linearly polarized light that drives π -transitions, leads to a higher occupation of sub-levels with small m quantum numbers, as shown in Fig. 3(c). These levels are coupled with larger Clebsch-Gordan coefficients, leading to a collectively enhanced effective coupling strength, which increases by approximately 1 MHz [see Fig. 3(b)]. Thus, $\Delta_{\rm nms}$ increases and the peak of the normal mode splitting is shifted to higher frequencies, getting closer to the probe frequency, by which the transmission increases. For longer times, during time interval (ii), atoms are lost from the cavity mode volume due to free expansion of the cloud. Since $\Delta_{\rm nms}$ is reduced $\propto \sqrt{N}$, this leads to the observed decrease of cavity transmission in (ii).

Similar dynamics can be observed when the probe laser is tuned to one of the other three slopes of the normal mode splitting, as shown in Fig. 4. The dynamics of the cavity transmission at the inner sides of the normal mode splitting ($\delta_p=\pm 15$ MHz), i.e. the blue measurements shown in Fig. 4, have an extra feature. There, the initial increase of the $\Delta_{\rm nms}$ in region (i) leads to a decrease in the transmitted power. The subsequent decrease of $\Delta_{\rm nms}$ during (ii) increases the transmission correspondingly, until a maximum is reached when the peak frequency of the splitting coincides with the probe frequency. After that, the transmission goes back to the value of the empty cavity. All data curves are compared with simulations (black lines), where for simplicity the cavity field is assumed as being homogeneous within a thin cylinder containing N(0) atoms, initially. The approximation is justified by the fact that the 1/e radius $R \sim 500 \ \mu \text{m}$ of the Gaussian density distribution of the

atom cloud, measured by absorption imaging, is much larger than the beam waist $w_0 = 80~\mu\mathrm{m}$ of the cavity mode, corresponding to a Rayleigh length which is almost equal to the length of the cavity. The atom number then evolves like the optical density inside the cavity mode volume. In our simulations the loss of atoms from the cavity is described by ballistic expansion of the cloud under the action of gravity with a fixed temperature of the atoms of $T = 75~\mu\mathrm{K}$. The number N of atoms interacting with the cavity and influencing the cavity field via (12) is thus decreasing with time as

$$N(t) = N(0) \left(\frac{R_0^2}{R(t)^2}\right)^2 \exp\left(-\frac{z(t)^2}{R(t)^2}\right)$$
 (15)

with

$$z(t) = \frac{1}{2}gt^2\tag{16}$$

and

$$R(t)^2 = R_0^2 + \frac{k_B T}{m} t^2, (17)$$

where R_0 is the cloud radius at t = 0, g is the gravitational acceleration, and m is the mass of a 87 Rb atom. Our numerical results are obtained by integrating Eqns. (8)–(11), together with the explicit time dependence of N(t). The initial atom number N(0) in each curve is fitted separately. The fitted values are consistent with the atom number $N(0) = 10000 \pm 500$ determined independently from the normal mode spectrum $P(\delta_p)$ as given by (12), where the uncertainty is given by the 1σ standard deviation. Further deviations between measurements and theoretical curves can be caused by initial populations that are not perfectly equally distributed, or by small shot-to-shot-fluctuations of the cavity detuning. In the experiment, the motional dynamics is more complicated, as scattering of probe light heats up the atoms in the cavity. We do not simulate this temperature change, as we are only interested in the internal state dynamics and its influence on the collective coupling strength at early times. In order to exclude mechanical action of the standing light wave on the atoms, we calculate the depth of the dipole potential at an antinode to be $U = k_B \times 0.5 \mu \text{K}$ [27], with a laser detuning of $\delta_p = 25$ MHz, an intracavity laser power of $P_{\rm cav} = 2.4 \,\text{nW}$, and a beam waist of $w_0 = 80 \,\mu\text{m}$. The potential depth is thus substantially smaller than the temperature of the atom cloud which is on the order of tens of μK . We have also checked by inspecting simulated trajectories of atoms, that they are only little influenced by the optical dipole potential.

IV. NON-LINEAR DYNAMICS

In this section we focus on the dynamics of the population of the atomic ground states. We will perform a

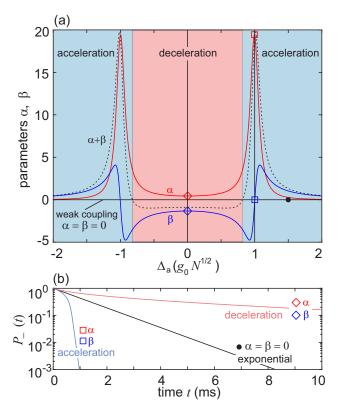


FIG. 5. Nonlinear dynamics. (a) Parameters α and β appearing in differential equation (18), calculated for strong coupling with $g_0\sqrt{N}/\Gamma = 10$ (red and blue solid lines) and weak coupling with $g_0\sqrt{N}/\Gamma = 0.01$ (black solid lines; on top of each other). In the simulation we set $\Gamma = \kappa$ and $\Delta_c = \Delta_a$. The black dashed line is the sum $\alpha + \beta$ and determines whether the initial dynamics for $P_{-}=1$ is accelerated (for positive values) or slowed down (for negative values). (b) Simulated time dynamics of $P_{-}(t)$ for weak and strong coupling. In the weakly coupled case (black curve) the decay follows an exponential function. Strong coupling can lead to acceleration (cyan) or deceleration (pink) of this dynamics. The corresponding detunings of $\Delta_a = 0$, $\Delta_a = g_0 \sqrt{N}$, and $\Delta_a = 1.5 g_0 \sqrt{N}$ have been chosen as indicated by the symbols in (a). The laser power in the different cases has been adjusted such that all curves start with the same slope.

theoretical investigation that shows how the multilevel structure of the ground state manifold is responsible for non-linear effects. To illustrate the underlying mechanism we resort to the simple two-transition model shown in Fig. 1(b). Initially, all atoms are prepared in the m=-1/2 level, and a circularly polarized pumping field pumps all atoms to the m=+1/2 level. Feedback is generated by the interaction with the cavity: the strength of the cavity field depends via the collective coupling strength on the exact population of the individual levels and is thus dynamically varying. The non-linearity becomes apparent by deriving rate equations from the equations of motion (8)-(11) in the weak driving limit. Here, the populations are slowly evolving while the cavity is adjusting instantaneously, and the splitting follows

proportionally to $g_{\rm eff}$. We separate the timescales by setting $\dot{a}=\dot{\sigma}_{jm}=\dot{\rho}_{jm}^{ee}=0$ and include weak pumping by making the approximation $\sigma_{jm}^z(t)\approx -P_{jm}(t)$ in Eq. (9). Assuming again that all atoms follow the same internal dynamics, the rate equations for the population of state $m=-1/2,\ P_-$, for this two-transition model are then given by

$$\dot{P}_{-} = -\Gamma_{\text{eff}} f(P_{-}) P_{-}, \tag{18}$$

with the effective decay rate

$$\Gamma_{\text{eff}} = \frac{c_{-}^{2} \eta^{2}}{g_{0}^{2} N^{2}} \frac{\beta_{1/2}^{1/2} \Gamma}{c_{+}^{2} (c_{+}^{2} + u) + w}.$$
 (19)

The effective decay rate can be tuned by the cavity pumping rate η^2 . The equation for P_+ follows from $P_- + P_+ = 1$. The non-linearity of the dynamics is encoded in the function $f(P_-)$, given by

$$f(P_{-}) = \frac{1}{\alpha P_{-}^{2} + \beta P_{-} + 1},\tag{20}$$

with parameters

$$\alpha = \frac{\left(c_{-}^{2} - c_{+}^{2}\right)^{2}}{c_{+}^{2}\left(c_{+}^{2} + u\right) + w} \tag{21}$$

$$\beta = \frac{2\left(c_{-}^{2} - c_{+}^{2}\right)\left[c_{+}^{2} + \frac{u}{2}\right]}{c_{+}^{2}\left(c_{+}^{2} + u\right) + w},\tag{22}$$

where

$$u = \frac{\Gamma \kappa - 2\Delta_a \Delta_c}{g_0^2 N},\tag{23}$$

$$w = \frac{\left[\left(\frac{\Gamma}{2}\right)^2 + \Delta_a^2\right] \left[\kappa^2 + \Delta_c^2\right]}{a_c^4 N^2} \tag{24}$$

and c_{\pm} are the Clebsch-Gordan coefficients for the transitions with $m=\pm 1/2$, respectively. The dynamics determined by these rate equations yield virtually the same results as the consideration of the full equations (8)-(11). Note that rate equations of the form (18) can be deduced also for multiple ground states. In this case the nonlinear function $f(P_j)$ depends on the populations of all levels. The solution of Eq. (18) in its implicit form $t(P_-)$, using the initial condition $P_-(t=0)=1$, is

$$t = -\frac{1}{\Gamma_{\text{eff}}} \left[\frac{\alpha}{2} P_{-}^{2} + \beta P_{-} + \ln(P_{-}) \right] + \frac{\alpha + 2\beta}{2\Gamma_{\text{eff}}}.$$
 (25)

In the following we analyze a number of limiting cases of the dynamics whose functional dependence is determined by the parameters α and β . If both parameters are substantially smaller than one, Eq. (18) reads

$$\dot{P}_{-} = -\Gamma_{\text{eff}} P_{-},\tag{26}$$

and the dynamics follow an exponential decay. As both parameters are proportional to $c_{-}^{2}-c_{+}^{2}$, this can be experimentally realized by driving π -transitions, for which the

Clebsch-Gordan coefficients in the two-transition model are equal, i.e. $c_-^2 = c_+^2$. As can be seen in Fig. 5(a), the condition $|\alpha|, |\beta| \ll 1$ can also be reached by choosing large detunings $|\Delta_a| \gg g_0 \sqrt{N}$, or — for arbitrary detuning — by reducing the coupling strength to values $g_0 \sqrt{N} \ll \Gamma$ via the atom number in order to be in the weak coupling limit. This is equivalent to the case of pumping the atoms in free space with no backaction on the cavity field strength. The exponential decay of P_- in this weak coupling regime can be observed in Fig. 5(b).

The dynamics of P_{-} in the strongly coupled cavity regime, on the other hand, are highly non-linear and can be accelerated or decelerated, depending on the sign of $\alpha + \beta$. This is observable in Fig. 5(b), where we compare the dynamics $P_{-}(t)$ in the weak and strong coupling regime. In order to make a fair comparison, we tune the cavity pumping rate η^2 such that the initially absorbed light power $\propto P_{\rm cav}(0)/(\Delta_a^2+(\Gamma/2)^2)$ is equal in all cases. Thus, the decay starts with the same slope, and only the influence of α and β on the dynamics becomes visible, i.e. acceleration of the dynamics for $|\Delta_a| = g_0 \sqrt{N}$ and deceleration for $\Delta_a = 0$, where $\alpha + \beta$ is larger and smaller than zero, respectively. The case of $|\Delta_a| = g_0 \sqrt{N}$ is particularly interesting, because in this case the parameter $\beta = 0$, whereas α reaches a maximum which scales for strong coupling like

$$\alpha = \left(c_{-}^{2} - c_{+}^{2}\right)^{2} \frac{g_{0}^{2} N}{\left(\frac{\Gamma}{2} + \kappa\right)^{2}}.$$
 (27)

As can be seen in Fig. 5, the maximum of α reaches values much larger than one, such that differential equation (18) can be approximated as

$$\dot{P}_{-} = -\frac{\Gamma_{\text{eff}}}{\alpha} \frac{1}{P_{-}} = -\frac{1}{2\tau} \frac{1}{P_{-}},$$
 (28)

which is valid as long as $\alpha P_{-}^{2} > 1$. The solution of Eq. (28) is not an exponential,

$$P_{-}(t) = \sqrt{1 - \frac{t}{\tau}}.$$
 (29)

The dynamics for sufficiently short times, i.e., for t being much smaller that the characteristic time scale τ , thus follows a square root law. For later times, where $\alpha P_-^2 < 1$, the third term in the denominator of Eq. (20) dominates, and the dynamics follows again an exponential decay.

V. CONCLUSION

This paper reveals a non-linearity in a system of atoms inside an optical cavity in the collective strong coupling regime. The non-linearity does not require saturation nor mechanical backaction. Instead, it is only based on the existence of multilevel ground states with unequal

Clebsch-Gordan coefficients which results in an effective coupling strength that depends on the occupation of the individual sublevels. Thus, pumping between the sublevels can dynamically change the effective coupling strength and the intracavity field strength. We experimentally observe this dynamics by detecting the cavity transmission. We furthermore show that backaction of the population dynamics on the cavity field strength leads to non-exponential decay that can be accelerated or decelerated compared to when the system is pumped with constant field strength. Based on our findings for weak driving it would be interesting to investigate further the limit of strong driving, including saturation, and

see whether atoms with multilevel ground states behave qualitatively different in comparison to two-level atoms.

ACKNOWLEDGMENTS

The project was funded by the Deutsche Forschungsgemeinschaft (DFG, German Research Foundation) - 422447846 and 465199066. It was carried out within Research Unit FOR 5413 "Long-range interacting quantum spin systems out of equilibrium: Experiment, Theory and Mathematics". Ph.W.C. acknowledges support from FAPESP grant No. 2022/00261-8.

- K. M. Birnbaum, A. S. Parkins, and H. J. Kimble, Cavity qed with multiple hyperfine levels, Phys. Rev. A 74, 063802 (2006).
- [2] P. Samutpraphoot, T. Đorđević, P. L. Ocola, H. Bernien, C. Senko, V. Vuletić, and M. D. Lukin, Strong coupling of two individually controlled atoms via a nanophotonic cavity, Phys. Rev. Lett. 124, 063602 (2020).
- [3] I. D. Leroux, M. H. Schleier-Smith, and V. Vuletic, Implementation of cavity squeezing of a collective atomic spin, Phys. Rev. Lett. 104, 073602 (2010).
- [4] O. Hosten, R. Krishnakumarn, N. J. Engelsen, and M. A. Kasevich, Quantum phase magnification, Science. 352, 1552 (2016).
- [5] Z. Zhiqiang, C. H. Lee, R. Kumar, K. J. Arnold, S. J. Masson, A. S. Parkins, and M. D. Barrett, Nonequilibrium phase transition in a spin-1 dicke model, Optica 4, 424 (2017).
- [6] M. Landini, N. Dogra, K. Kroeger, L. Hruby, T. Donner, and T. Esslinger, Formation of a spin texture in a quantum gas coupled to a cavity, Phys. Rev. Lett. 120, 223602 (2018).
- [7] M. A. Norcia, R. J. Lewis-Swan, J. R. K. Cline, B. Zhu, A. M. Rey, and J. K. Thompson, Cavity-mediated collective spin-exchange interactions in a strontium superradiant laser, Science 361, 259 (2018).
- [8] E. J. Davis, G. Bentsen, L. Homeier, T. Li, and M. H. Schleier-Smith, Photon-mediated spin-exchange dynamics of spin-1 atoms, Phys. Rev. Lett. 122, 010405 (2019).
- [9] Y. Guo, R. M. Kroeze, V. D. Vaidya, J. Keeling, and B. L. Lev, Sign-changing photon-mediated atom interactions in multimode cavity quantum electrodynamics, Phys. Rev. Lett. 122, 193691 (2019).
- [10] B. Gabor, D. Nagy, A. Dombi, T. W. Clark, F. I. B. Williams, K. V. Adwaith, A. Vukics, and P. Domokos, Ground state bistability of cold atoms in a cavity, arxiv:2207.01724 (2022).
- [11] K. J. Arnold, M. P. Baden, and M. D. Barrett, Collective cavity quantum electrodynamics with multiple atomic levels, Phys. Rev. A 84, 033843 (2011).
- [12] D. Poletti, J.-S. Bernier, A. Georges, and C. Kollath, Interaction-induced impeding of decoherence and anomalous diffusion, Phys. Rev. Lett. 109, 045302 (2012).
- [13] Z. Cai and T. Barthel, Algebraic versus exponential decoherence in dissipative many-particle systems, Phys. Rev. Lett. 111, 150403 (2013).

- [14] E. I. R. Chiacchio and A. Nunnenkamp, Tuning the relaxation dynamics of ultracold atoms in a lattice with an optical cavity, Phys. Rev. A 97, 033618 (2018).
- [15] A. P. Orioli, J. K. Thompson, and A. M. Rey, Emergent dark states from superradiant dynamics in multi-level atoms in a cavity, Phys. Rev. X 12, 011054 (2022).
- [16] J. Gripp, S. L. Mielke, and L. A. Orozco, Evolution of the vacuum rabi peaks in a detuned atom-cavity system, Phys. Rev. A 56, 3262 (1997).
- [17] H. Ritsch, P. Domokos, F. Brennecke, and T. Esslinger, Cold atoms in cavity-generated dynamical optical potentials, Rev. Mod. Phys. 85, 553 (2013).
- [18] J. Gripp, S. L. Mielke, and L. A. Orozco, Evolution of the vacuum rabi peaks in a detuned atom-cavity system, Phys. Rev. A 56, 3262 (1997).
- [19] E. Suarez, P. Wolf, P. Weiss, and S. Slama, Superradiance decoherence caused by long-range rydberg atom pair-interactions, Phys. Rev. A 105, L041302 (2022).
- [20] G. Labeyrie, E. Tesio, P. M. Gomes, G.-L. Oppo, W. J. Firth, G. R. M. Robb, A. S. Arnold, R. Kaiser, and T. Ackemann, Optomechanical self-structuring in a cold atomic gas, Nature Phot. 8, 321 (2014).
- [21] T. Ackemann, G. Labeyrie, A. Costa Boquete, G. Baio, J. G. M. Walker, R. Kaiser, G.-L. Oppo, and G. R. M. Robb, Coupling of magnetic and optomechanical structuring in cold atoms, Phys. Rev. A 105, 063508 (2022).
- [22] B. M. Garraway, The dicke model in quantum optics: Dicke model revisited, Phil. Trans. R. Soc. A 369, 1137 (2011).
- [23] P. Kirton and J. Keeling, Suppressing and restoring the dicke superradiance transition by dephasing and decay, Phys. Rev. Lett. 118, 123602 (2017).
- [24] P. Kirton, M. M. Roses, J. Keeling, and E. G. Dalla Torre, Introduction to the dicke model: From equilibrium to nonequilibrium, and vice versa, Advanced Quantum Technologies 2, 1800043 (2019).
- [25] D. A. Steck, Rubidium 87 d line data, available online at http://steck.us/alkalidata (revision 2.2.2, 9 July 2021).
- [26] D. J. Heinzen, J. J. Childs, J. E. Thomas, and M. S. Feld, Enhanced and inhibited visible spontaneous emission by atoms in a confocal resonator, Phys. Rev. Lett. 58, 1320 (1987).
- [27] R. Grimm, M. Weidemüller, and Y. B. Ovchinnikov, Optical dipole traps for neutral atoms, Adv. At. Mol. Opt. Phys. 42, 95 (2000).