69

Lianas reduce carbon accumulation and storage in tropical forests

Geertje M.F. van der Heijden^{a,b,c}, Jennifer S. Powers^{b,d}, Stefan A. Schnitzer^{a,b}

^a Marquette University, Department of Biology, PO Box 1881, Milwaukee, WI 53201, USA ^b Smithsonian Tropical Research Institute, Apartado Postal 0843-03092, Panamá ^c School of Geography, University of Nottingham, Nottingham, NG7 2RD, UK ^d Departments of Ecology, Evolution, & Behaviour and Plant Biology, University of Minnesota, St. Paul, MN 55108, USA

Submitted to Proceedings of the National Academy of Sciences of the United States of America

Tropical forests store vast quantities of carbon, account for a third of the carbon fixed by photosynthesis, and are a major sink in the global carbon cycle. Recent evidence suggests that competition between lianas (woody vines) and trees may reduce forest-wide carbon uptake. However, estimates of the impact of lianas on carbon dynamics of tropical forests are crucially lacking. Here, we used a large-scale liana removal experiment and found that, three years after liana removal, lianas reduced net above-ground carbon uptake (growth and recruitment minus mortality) by \sim 76% per year, mostly by reducing tree growth. The loss of carbon uptake due to liana-induced mortality was 4-times greater in the control plots were lianas were present, but high variation among plots prevented a significant difference among the treatments. Lianas altered how aboveground carbon was stored. In forests where lianas are present, the partitioning of forest aboveground net primary production is dominated by leaves (53.2% compared to 39.2% in liana-free forests) at the expense of woody stems (from 28.9% compared to 43.9%), resulting in a more rapid return of fixed carbon to the atmosphere. After three years of experimental liana removal, our results clearly demonstrate large differences in carbon cycling between forests with and without lianas. Combined with the recently reported increases in liana abundance, these results indicate that lianas are an important and increasing agent of change in the carbon dynamics of tropical forests.

Lianas | Tropical forests | carbon sequestration | carbon storage | carbon balance

Introduction

2

3

4 5 6

7

8

9

10

11

12 13

14

15

16

17

18

19

20

21

22

23

24

25

26

27

28

29

30

31

32

33

34

35

36

37

38

39

40

41

42

43

44

45

46

47

48

49

50

51

52

53 54

55

56

57

58

59

60

61

62

63

64

65

66

67

68

Lianas (woody vines) are a key component of lowland tropical forests, commonly contributing more than 25% of the woody stems and species and competing intensely with trees. By relying on the structural investment of trees for support, lianas are able to allocate a higher proportion of biomass than trees into the production of foliage rather than carbon-dense stems (1). Lianas themselves therefore contribute relatively little to forestlevel biomass (1,2). However, the ecological effects of lianas may be more extensive than their relatively modest contribution to biomass suggests. Liana-tree competition can be far more intense than tree-tree competition (3), substantially reducing tree growth (2,4), fecundity (5,6), and survival (4,7). Furthermore, lianas may constrain net above-ground forest primary productivity, i.e. the total amount of carbon fixed into both canopy material (leaves, flowers, fruits and seeds) and woody stems (8), by failing to compensate for the biomass that they displace in trees (1,2).

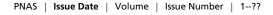
Recent evidence indicates that lianas are now increasing in abundance and biomass in tropical forests, possibly being driven by a combination of increased atmospheric CO₂ concentration, changing climatic conditions and seasonal droughts, as well as increased natural and anthropogenic disturbances (9,10). The increase in lianas, combined with the observations that lianas can reduce individual tree growth by up to 84% (11) and increase tree mortality risk two- to three-fold (4,7), has made it pertinent to investigate the effect of lianas on forest-level biomass dynamics to better predict the effect of increasing liana abundance on tropical forests. Only few studies so far have attempted to assess the impact of lianas on tropical forests biomass dynamics (1, 2, 11, 12). These studies indicated that the presence of lianas can reduce stand-level biomass growth by $\sim 10\%$ (11) and net forest biomass accumulation by up to 18% (2) and that forest carbon stocks decrease with increasing liana abundance (12). However, these studies focused primarily on tree growth alone (11), were restricted to forest treefall gaps (2) or were purely observational (1, 12). Thus, the impacts of lianas on forest-level carbon dynamics remain poorly understood. Nonetheless, these initial studies indicate that increasing liana abundance may alter the carbon balance and cycle of tropical forests by reducing forestlevel carbon storage and sequestration. Tropical forests store and sequester vast amounts of carbon and currently contribute to approximately 40% of the terrestrial carbon sink (13-15); therefore, the increase in liana abundance and biomass may have profound implications for the future of the tropical forest carbon balance (1, 2, 11, 12) and hence for global climate change.

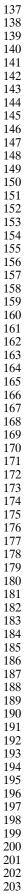
Here we present results from a large-scale liana removal experiment in the Barro Colorado Nature Monument in the Republic of Panama (BCNM). The aim of this study was to simulate a forest that is essentially liana-free to assess the forest-level impacts of lianas on aboveground net primary productivity and carbon balance compared to un-manipulated control plots where lianas were present. The experimental design consisted of sixteen 80 x 80 m (0.64 ha) plots located within the ~60 year old secondary forest area of Gigante Peninsula of the BCNM. In eight plots, we cut all lianas at the base, leaving the remaining eight plots as un-manipulated controls. In each plot, we collected

Significance

Tropical forests store nearly 30% of global terrestrial carbon and contribute to 40% of the global terrestrial carbon sink. By impacting on tree growth and survival, lianas impact the carbon balance of these forests. Here, we demonstrate with a three-year experiment that lianas substantially reduce forestlevel carbon uptake and storage. This study is the first direct demonstration of liana effects at the ecosystem scale and illustrates the important role of lianas in tropical forests, particularly with respect to carbon budgets. Lianas are increasing in biomass and productivity throughout the tropics, and thus our findings have even greater relevance in terms of the fate of the tropical carbon balance, as well as for global atmospheric CO_2 levels, in a changing climate.

Reserved for Publication Footnotes





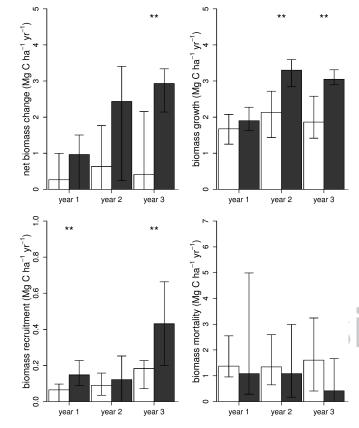


Fig. 1. Bar plots denoting median and 95% bootstrap confidence interval of (a) net change in biomass, (b) biomass growth, (c) biomass recruitment and (d) biomass mortality of trees plus lianas (Mg C ha⁻¹ yr⁻¹) in the control plots (n=8, white bars) and trees only in the removal plots (n=8, dark grey bars) for each of the three years of the experiment. Asterisks denote significance levels: * 0.10 > P > 0.05, ** $P \le 0.05$.

litterfall monthly and measured diameters and for all trees ≥ 10 cm diameter and lianas \geq 5 cm (in the control plots) biannually for three years in the central 60 x 60 m area. We applied allometric equations to convert tree and liana diameters to woody biomass and carbon (16-18). Net biomass change for each year of the experiment was defined as the difference between the standing woody biomass at the end and the beginning of the year. We derived above-ground biomass (AGB) increment based on growth (i.e. growth of surviving trees and/or lianas) and recruitment (i.e. lianas and/or trees that reached a diameter \geq 5 cm and \geq 10 cm, respectively), as well as AGB loss based on mortality (i.e. lianas and/or trees that died) for each year of the experiment. Aboveground woody stem productivity was defined as the sum of growth and recruitment of trees and/or lianas, and canopy productivity as the total amount of litterfall in each year of the experiment. All biomass measures are reported in units of carbon (Mg C ha⁻¹ or Mg C ha⁻¹ yr⁻¹) with the 95% bootstrap confidence interval as the uncertainty measure (see Materials and Methods).

Results and Discussion

Lianas reduced median forest-level net biomass accumulation by 76% (95% bootstrap confidence interval: 55.1 - 93.8), which is equivalent to 2.43 Mg C ha⁻¹ yr⁻¹ (0.55 - 4.68). By year three of the experiment, forests with lianas accumulated 0.41 Mg C ha⁻¹ yr⁻¹ (-1.71 - 2.16), whereas the liana-free plots accrued 2.93 Mg C ha⁻¹ yr⁻¹ (2.14 - 3.34) (Fig. 1a, SI Appendix 1). The reduction in carbon in the presence of lianas was attributable primarily to both lower tree biomass growth (Fig. 1b) and an increase in tree mortality (Fig. 1d), which explained 48.0% (13.8 - 205.8) and 41.7% (-145.8) - 80.7), respectively (SI Appendix 1). The loss of biomass from mortality in the liana-free forests was lowest in year three, when it was 75% lower than in control plots; however, due to the large variation in mortality among plots, differences among treatments were not significant. However, over a longer time period we would more completely capture the liana-induced effects on tree mortality. Tree recruitment explained an additional 10.3% (0.2 – 52.9) of the liana-induced reduction in net carbon uptake (Fig. 1c).

205

206

207

208

209

210

211

212 213

214

215

216

217

218

219

220

221

222

223

224

225

226

227

228

229

230

231

232

233

234

235

236

237

238

239

240

241

242

243

244

245

246

247

248

249

250

251

252

253

254

255

256

257

258

259

260

261

262

263

264

265

266

267

268

269

270

271

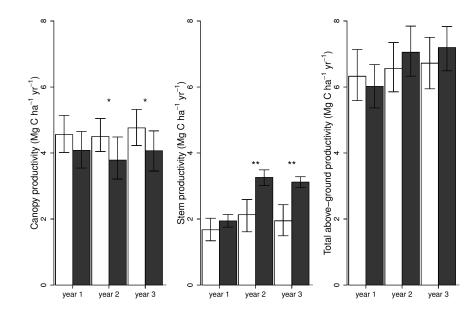
272

Because biomass dynamics of lianas are included in the whole-forest estimates, our findings corroborate earlier research that lianas themselves do not compensate for the loss in tree biomass that they cause (1, 2, 11). Lianas, per-unit biomass, have a much stronger competitive effect on trees than do other trees (3), and our findings appear to represent the unique effect of lianas on forest carbon dynamics and not merely the effect of biomass removal. This point is confirmed by our inclusion of lianas in the biomass calculations in the control plots. Biomass accumulation of trees growing without lianas was 76.0% (95% bootstrap confidence interval: 55.1 - 93.8) greater than the sum of biomass accumulation of lianas and trees in the control plots. However, the overall impact of lianas on the carbon balance of these forests is considerably higher than that suggested in previous studies (1, 2, 11) and is probably due to our comprehensive experimental approach rather than an observational one (11), and our focus on forest-level carbon dynamics rather than on treefall gaps alone (2).

Lianas substantially augmented forest-level leaf productivity and changed the relative amounts of carbon stored in leaves and wood. Forests canopy productivity decreased by 14.0% (5.8 - 22.8) when lianas were removed (Fig. 2a), which was due primarily to the decrease in leaf productivity (SI Appendix 2). The difference in leaf productivity between the removal and control plots remained relatively constant over time (~10-15% difference), indicating that the lower leaf productivity was not the result of tree canopies still recovering from previous liana infestation. Conversely, forest-level woody stem productivity increased by more than 64.5% (18.4-120.6) after cutting lianas (Fig. 2b), more than completely offsetting the lower canopy productivity (Fig. 2c). By increasing the contribution of leaf productivity to aboveground net primary productivity from 39.2 (34.6 - 44.2) to 53.2% (46.8 - 61.1) and reducing that of woody stem productivity from 43.8 (40.4 - 47.6) to 28.9% (23.2 - 34.1), the presence of lianas therefore shifts the relative carbon investment of forests from the production of plant materials with a long carbon residence time (i.e. decades for wood (19)) to that with much shorter carbon residence times (i.e. less than a year for leaves (20)). Therefore, lianas both reduce the total amount of carbon fixed in tropical forests and shift the carbon that is fixed into aboveground plant material with a shorter life span, which results in a more rapid release of carbon back to the atmosphere.

We extrapolated our findings to investigate the potential effects of lianas on long-term carbon storage capacity of tropical forests. We simulated the change in biomass stocks over the next 50 years for liana-free forests and control forests with lianas present forests using a simple exponential model that constrained biomass stocks for the control plots based on the known values of 100 year-old and old-growth forests on nearby Barro Colorado Island, Panama (21). We used the measured net biomass accumulation from year three of our experiment as the initial net biomass accumulation rate for both treatments (see SI Appendix 3). The simulation shows that lianas have the capacity to reduce the long-term biomass carbon storage capacity in these forests by \sim 51.3 Mg C ha⁻¹, which is equivalent to a liana-induced reduction in long-term biomass carbon storage of ~35%. Potential lianainduced shifts in tree species composition and increasing liana biomass over time are not included in this simulation. Long-term

Footline Author



biomass carbon storage may be further reduced if increasing liana biomass intensifies liana-tree competition and/or increases the proportion of trees that are competing with lianas. Likewise, a potential liana-driven shift in tree species composition may also alter long-term biomass carbon storage if the presence of lianas leads to an increase in fast-growing trees with low wood densities, as is predicted (11, 22). Nevertheless, our simulation provides an initial conservative estimate of the potential long-term effect of lianas on forest-level carbon stocks. Long-term experimental data will be necessary to validate these predictions.

In summary, using an experimental approach, we show that lianas greatly reduce net carbon uptake and storage in this forest by reducing tree growth and recruitment, increasing tree mortality, and shifting forest-level carbon allocation to leaves rather than woody tissue. In the presence of lianas, these forests act as carbon sinks, but, based on our results, they only reach $\sim 24\%$ of their carbon sink potential when compared to lianafree forests. Longer-term data are needed to assess whether this initial difference in carbon sink potential persists over time. Notwithstanding, our results indicate that, due to their unique attributes, lianas have the potential to severely reduce both the carbon sink potential and long-term carbon storage capacity of tropical forests. While the strength of the liana effect will vary with the density and biomass of lianas, the increase in liana density, biomass, and productivity reported in many neotropical forests (9, 10, 23) may be partially responsible for the longterm decline in the Amazonian carbon sink (24), which in turn contributes to increasing atmospheric carbon dioxide levels and accelerated climate change.

Materials and Methods

Site description and treatment design

The liana removal experiment was carried out in Gigante Peninsula in Panama, which is located on the mainland within the Barro Colorado Nature Monument (BCNM) and adjacent to Barro Colorado Island (BCI). Gigante Peninsula is covered by a mix of early and late secondary seasonally moist lowland forest. Annual rainfall is 2600 mm rain annually with a distinct 4 month dry season from December until April when rainfall rarely exceeds 100 mm per month (25).

In 2008, sixteen 80 x 80 m (0.64 ha) plots were located in floristically and structurally similar areas within the ~60 year-old forest area of Gigante Peninsula. In the central 60 x 60 m area in each plot, all lianas and trees >1 cm were measured in 2008 and a second time in 2011, immediately before liana removal. Aboveground tree carbon stocks in these 16 plots averaged 75.1 Mg C ha⁻¹, which was representative for other ~60 year old forests in the neotropics (26, 27). The forests in Gigante contained only 36.4-81.2% of carbon compared to old-growth forests in Amazonia (13). Of all trees >10

Fig. 2. Bar plots denoting median and 95% bootstrap confidence interval of canopy (excluding twigs, see Materials and Methods), stem and total aboveground productivity (Mg ha⁻¹ yr⁻¹) of the control (n=8, white bars) and removal plots (n = 8, dark bars) for each of the three years of the experiment. Asterisks denote significance levels: * 0.10 > P > 0.05, ** $P \le 0.05$.

cm dbh in the plots, 86% carried lianas in the crown, which was higher than the liana infestation rate of 73.6% and 52.6% at the old-growth forests in BCI (4) and Tambopata, Peru (28), respectively, but similar to the seasonally deciduous old-growth forests of Bolivia (29). Plots similar in liana biomass and tree structure were paired for the purpose of randomly assigning treatments (either liana removal or un-manipulated control). Prior to liana removal, the control and removal plots were statistically indistinguishable in liana biomass and liana infestation rate (SI Appendix 4).

All lianas were removed in March 2011 from eight of the plots, leaving eight un-manipulated control plots. Lianas were cut near the forest floor using machetes and were not removed from the trees to avoid damaging tree crowns. Liana debris was left in the plots to decompose. The removal plots were kept liana free by cutting all resprouting lianas monthly for the first two months and bi-monthly for the next 6 months, after which lianas were not resprouting vigorously and plots were subsequently monitored and resprouting liana stems were cut every 3-4 months. Control plots were visited at the same frequency and intensity as the liana removal plots to avoid a visitation effect (30,31).

Biomass growth, recruitment and mortality and stem productivity

For all dicotyledonous trees ≥10 cm dbh (diameter at 1.3 m above the forest floor or above buttresses) in both the removal and the control plots, we installed dendrometer bands 10 cm above at DBH (or above deformations when necessary) four months before removing lianas. Diameter increment was monitored twice yearly at the beginning of the wet and dry season using electronic callipers. Tree stem diameter and diameter growth in subsequent censuses was calculated based on these measurements while correcting for stem curvature.

We converted the tree diameter measurements to aboveground biomass (AGB) for each census using a regression equation appropriate for tropical moist forests (16). Tree height was inferred from diameter using a height-diameter Weibull equation based on data collected at Gigante Peninsula (see SI Appendix 5). Locally measured wood density values were available for the majority of tree species occurring in our plots (31). Wood density values were assigned to each stem using this database (98% of stems), or using the Global Wood Density Database (33,34), following the method of Lewis et al. (35) when species-specific wood density data were not available. Only 0.3% of the stems were not represented in either database and, for those exceptional species, we used a site-based average wood density of 0.62 g m⁻³. The diameter of all lianas ≥ 5 cm in the control plots were measured at the beginning of the wet and dry season using appropriate liana census techniques (36, 37). Diameter data were converted into AGB using a liana-specific allometric equation (17).

We computed woody biomass change of a given plot per year as the difference between total AGB (both lianas and trees) at the end of the year and that at the beginning of the year. We calculated woody biomass growth as the difference in AGB between the years for stems that were alive both at the beginning and the end of the year. We calculated woody biomass recruitment for each year by summing the biomass of the new stems that reached the diameter thresholds (10 cm and 5 cm for trees and lianas respectively) by the end of the year. We calculated woody biomass mortality for each year by summing the biomass of all dead stems of the year before mortality occurred. Total woody stem productivity was calculated as the sum of biomass growth and biomass recruitment. Due to the short census periods (\sim 4 month for the dry season and \sim 8 months for the wet season),

PNAS | Issue Date | Volume | Issue Number | 3

409 we assumed that we measured all recruitment and mortality events and we therefore did not correct our stem productivity estimates for lianas or trees 410 that may have recruited and subsequently died unobserved within a census 411 period (38). To convert biomass estimates from Mg dry mass to Mg C, we 412 used species-specific wood carbon fraction values for 27% of the tree stems, and an average wood carbon fraction of 47.35% for the remainder of the 413 trees and for the lianas (18). 414

Our main goal was to test for differences in above-ground net primary productivity, woody biomass growth, recruitment and mortality between the two treatments, and not to exactly quantify these processes at the forestlevel. We therefore did not include palms in any of calculations for two reasons. First, mature palms tend to grow apically rather than in diameter 418 (39), which makes estimating their growth by changes in their diameter ineffective and height measurements were not available. Second, palms tend to have less liana infestation than do trees (28), and are therefore expected to respond less to liana removal. Palm biomass was similar in the control and removal plots (0.87 \pm 0.20 Mg C ha⁻¹ and 0.76 \pm 0.10 Mg C ha⁻¹, respectively, as estimated by the family-level allometric equation using D only (40)), and thus it is unlikely that the exclusion of palms affected our overall results.

Canopy productivity

415

416

417

419

420

421

422

423

424

425

426

427

428

429

430

431

432

433

434

435

436

437

438

439

440

441

442

443

444

445

446

447

448

449

450

451

452

453

454

455

456

457

458

459

460

461

462

463

464

465

466

467

468

469

470

471

472

473

474

475

476

In each plot, we deployed five 0.75 m x 0.75 m litterfall traps with 1 mm mesh 0.75 - 1 m above the ground. Litter traps were spaced at least 5 m apart and were arranged in a pattern that was consistent among plots. Litterfall was collected monthly starting in the second month after liana cutting, thus excluding the initial pulse of dead leaves from the liana cutting. Leaves were dried at \sim 65 °C, sorted into different components in an air conditioned lab, and then weighed. The fractions included: leaves plus petioles, flowers, fruits plus seeds, twigs (< 5 cm diameter) and unidentified fine debris. In the control plots, we combined tree and liana litter to account for canopylevel productivity in a manner similar to the liana removal plots. To convert litter biomass into carbon estimates, we assumed a litterfall carbon fraction of 47.1% (41), which was based on \sim 1000 leaf samples from across the Amazon. We did not attempt to correct the litterfall measurements for losses due to herbivory, branch falls, and biogenic organic compounds, nor did we account for palm litter. For both treatments, we assumed that the flux of carbon into canopy productivity equalled the flux of carbon out of it, i.e. the amount of above-ground net primary productivity allocated annually to the canopy should be equal to the litterfall. However, as a result of the liana cutting itself, litterfall in the liana removal plots was initially higher due to increased litter of dead liana twigs (SI Appendix 2), which violated the above-mentioned assumption for the first 1.5 year of the experiment. Nonetheless, twig litterfall in the liana removal plots decreased to levels similar to that in the control plots approximately 1.5 year after liana cutting, and thus including twig litterfall in total canopy productivity estimates in year 3 did not change the patterns found (SI Appendix 2). To facilitate comparison between all years of the experiment, we therefore present estimates of canopy productivity excluding the twig component for both the liana removal and the control plots in the main text. Statistical analysis

- 1. van der Heijden GMF, Schnitzer SA, Powers JS & Phillips OL (2013). Liana impacts on carbon cycling, storage and sequestration in tropical forests. Biotropica 45: 682-692.
- Schnitzer SA, van der Heijden GMF, Mascaro J & Carson WP (2014) Lianas in gaps reduce 2.
- carbon accumulation in a tropical forest. Ecology 95: 3008-3017. Tobin M, Wright A, Mangan S & Schnitzer SA (2012) Lianas have a greater competitive effect than trees of similar biomass on tropical canopy trees. Ecosphere 3: 1-11.
- 4. Ingwell LL, Wright SJ, Becklund KK, Hubbell SP & Schnitzer SA (2010) The impact of lianas on 10 years of tree growth and mortality on Barro Colorado Island, Panama. J. Ecol. 98: 879-887.
- 5. Kainer KA, Wadt LHO, Gomes-Silva DAP & Capanu M (2006) Liana loads and their association with Bertholletia excelsa fruit and nut production, diameter growth and crown attributes. J. Trop. Ecol. 22: 147-154
- Nabe-Nielsen J, Kollmann J & Peña-Claros M (2009). Effects of liana load, tree diameter 6. and distances between conspecifics on seed production in tropical timber trees. For. Ecol. Manage, 257: 987-993.
- 7. Phillips OL, Vásquez Martínez R, Monteagudo Mendoza A, Baker TR & Núñez Vargas P (2005) Large lianas as hyperdynamic elements of the tropical forest canopy. Ecology 86: 1250-1258.
- Malhi Y (2012) The productivity, metabolism and carbon cycle of tropical forest vegetation. J. Ecol. 100: 65-75.
- 9. Phillips, OL et al. (2002) Increasing dominance of large lianas in Amazonian forests. Nature 418: 770-774
- 10. Schnitzer SA & Bongers F (2011) Increasing liana abundance and biomass in tropical forests: emerging patterns and putative mechanisms. Ecol. Lett. 14: 397-406.
- 11. van der Heijden GMF & Phillips OL (2009) Liana infestation impacts tree growth in a lowland tropical moist forest. Biogeosciences 6: 2217-2226.
- 12. Durán SM & Gianoli E. (2013) Carbon stocks in tropical forests decrease with liana density. Biol. Lett. 9: 20130301.
- 13. Feldpausch TR et al. (2002) Tree height integrated into pantropical forest biomass estimates. Biogeosciences 9: 3381-3403.
- Zhao M & Running SW (2010) Drought-induced reduction in global terrestrial net primary 14. production from 2000 through 2009. Science 329: 940-943.
- 15. Pan Y et al. (2011) A large and persistent carbon sink in the world's forests. Science 333:

We quantified the differences in aboveground net primary productivity 477 and biomass dynamics between liana-free forests (removal) and those were 478 lianas were present (control). We accounted for the uncertainty in the di-479 ameter, dendrometer and litterfall measurements in obtaining the different 480 biomass metrics (i.e. growth, mortality, recruitment, net change or ANPP) using bootstrapped confidence intervals using a Monte Carlo bootstrap 481 approach (42, 43). The initial diameter of each tree and the diameter of lianas 482 in each census in each plot were randomly varied using a normal distribution 483 with a standard error of 5% (cf. 42). Tree diameters in subsequent censuses 484 were calculated by adding a randomly selected value of dendrometer growth from a normal distribution with a standard error of 3% (cf. 44) to the 485 initial tree diameter. The resulting diameters for each census were then used 486 to calculate tree height and subsequently biomass for each tree and each 487 plot. We used a similar method for canopy productivity estimates, but with 488 productivity values for each litterfall category for each plot and each census 489 drawn at random from a normal distribution using the mean and standard variation based on the data from the five litterfall traps. 490

We used this approach to calculate 1,000 realizations of the biomass 491 metrics for all 16 plots and then used an additional bootstrap approach using 492 1,000 iterations to calculate the mean of the biomass metrics per treatment and per census and the difference in means between the treatments for 493 the relevant biomass metric for each of those realizations. This resulted in 494 1,000,000 iterations of the mean for each metric for each treatment, which 495 were then used to calculate the median, upper and lower boundaries of 496 the 95% confidence interval as the 50, 97.5 and 2.5 percentile, respectively. Differences in biomass or productivity estimates between the removal and 497 control treatments were considered significant when the confidence interval 498 of the difference did not include zero. All biomass and productivity estimates were converted into Mg C ha⁻¹ yr⁻¹. All analyses were carried out in R 3.1.2 (45). The diameter and biomass data for all liana and tree stems and the litterfall measurements are available in the Dryad Data Repository 499 500 501 (https://datadryad.org). The R-script used to calculate the median biomass 502 variables and mean stem, canopy and total net primary productivity for each 503 treatment are provided in SI Appendix 6. 504

Acknowledgements.

We thank Scott Mangan and Mike Tobin for help establishing the plots, and Oldemar Valdez, Evelyn Sanchez, Boris Bernal, Abelino Valdez, Severino Valdez, Salome Perez, and Guadelupe Alvaro for their contribution to the plant censuses and data management and entry. We thank Bruce Carlisle, Lindsay Banin, Rachael Gallagher and two anonymous reviewers for comments on an earlier version of the manuscript. The authors thank the US National Science Foundation for their generous support (grants DEB-0845071 and DEB 1019436 to SAS, and DEB-1019441 to JSP), as well as the University of Wisconsin-Milwaukee for their support through a Research Growth Initiative grant (SAS). Author Contributions SAS and JSP conceived the experiment; SAS established the experiment and with the help of all authors coordinated data collection. GMFH analysed the data and wrote the paper with contributions from SAS and JSP.

988-993

- 16. Chave J et al. (2005) Tree allometry and improved estimation of carbon stocks and balance in tropical forests. Oecologia 145: 87-99.
- Schnitzer, SA et al. (2006) Censusing and Measuring Lianas : A Quantitative Comparison of 17. the Common Methods. Biotropica 38: 581-591
- 18. Martin AR & Thomas SC (2011) A reassessment of carbon content in tropical trees. PLoS One 6: e23533
- 19 Galbraith D et al. (2013) Residence times of woody biomass in tropical forests. Plant Ecol. Divers. 6, 139-157.
- 20. Powers JS et al. (2009) Decomposition in tropical forests: a pan-tropical study of the effects of litter type, litter placement and mesofaunal exclusion across a precipitation gradient. J. Ecol. 97: 801-811.
- Mascaro, J et al. (2011) Controls over aboveground forest carbon density on Barro Colorado 21 Island, Panama. Biogeosciences 8: 1615-1629.
- Schnitzer SA & Carson W (2010) Lianas suppress tree regeneration and diversity in treefall 22 gaps, Ecol. Lett. 13: 849:857.
- 23. Wright SJ, Calderón O, Hernandéz A & Paton S (2004) Are lianas increasing in importance in tropical forests? A 17-year record from Panama. Ecology 85: 484-489.
- Brienen, RJW et al. (2015) Long-term decline of the Amazon carbon sink. Nature 519:344-24 348.
- Leigh EG (1999) Tropical Forest Ecology : A View from Barro Colorado Island. 264 (Oxford 25. University Press).
- Saldarriaga JG, West DC, Tharp ML & Uhl C (1988). Long-term chronosequence of forest 26 succession in the Upper Rio Negro of Colombia and Venezuela. J. Ecol. 76: 938-958
- Marin-Spiotta E, Ostertag R & Silver WL (2007). Long-term patterns in tropical reforestation: plant community composition and aboveground biomass accumulation. Ecol. Appl. 17: 828:839
- van der Heijden GMF, Healey J & Phillips OL (2008) Infestation of trees by lianas in a tropical 28 forest in Amazonian Peru. J. Veg. Sci.: 19, 747-756.
- Perez-Salicrup D, Sork V & Putz F.E. (2001). Lianas and trees in a Liana forest of Amazonian Bolivia. Biotropica 33: 34-47.
- 30 Cahill JF, Castelli JP, & Casper BB (2001) The herbivory uncertainty principle: visiting plants can alter herbivory. Ecology 82: 307-312.

505

506

507

508

509

510

511

512

513

514

515

516

517

518

519

520

521

522

523

524

525

526

527

528

529

530

531

532

533

534

535

536

537

538

539

540

541

542

543

544

 Schnitzer SA, Reich PB, Bergner B & Carson WP (2002). Herbivore and pathogen damage on grassland and woodland plants: a test of the herbivore uncertainty principle. *Ecol. Lett.* 5: 531–539.

- Wright SJ et al. (2010) Functional traits and the growth–mortality trade-off in tropical trees. Ecology 91: 3664–3674.
- Chave J et al. (2009) Towards a worldwide wood economics spectrum. Ecol. Lett. 12: 351–366.
 Zanne AE et al. (2009) Global wood density database [online]. Website http://hdl.handle.net/1-
- 0255/dryad.235 . Dryad. 35. Lewis SL *et al.* (2009) Increasing carbon storage in intact African tropical forests. *Nature* 457:
- 1003–1006.
- Gerwing JJ et al. (2006) A Standard Protocol for Liana Censuses. *Biotropica* 38: 256–261.
 Schnitzer SA, Rutishauser S & Aguilar S (2008). Supplemental protocol for liana censuses.
- Schneder JA, Reinmass J & Aguna S (2006). Supplemental protocol for hand centuces. For Ecol. Manage. 255: 1044–1049.
 Talbot J. et al. (2014) Methods to estimate aboveground wood productivity from long-term
- Talbot J. et al. (2014) Methods to estimate aboveground wood productivity from long-term forest inventory plots. For. Ecol. Manage. 320: 30–38.
- 39. Rich, PM et al. (1986) Height and stem diameter relationships for dicotyledonous trees and

- arborescent palms of Costa Rican tropical wet forest. *Bull. Torrey Bot. Club* 115: 241–246.
 40. Goodman RC *et al.* (2013) Amazon palm biomass and allometry. *For. Ecol. Manage.* 310, 994–1004.
- Fyllas NM et al. (2009) Basin-wide variations in foliar properties of Amazonian forest: phylogeny, soils and climate. *Biogeosciences* 6: 2677–2708.
- Holdaway RJ, McNeill SJ, Mason NWH & Carswell FE (2014). Propagating uncertainty in plot-based estimates of forest carbon stock and carbon stock change. *Ecosystems* 17: 627-640.
 Harmon ME, Fasth B, Halpern CB & Lutz JA (2015). Uncertainty analysis: an evaluation
- 44. Butt N, Slade E, Thompson J, Mahli Y, Riuta T (2013) Quantifying the error in tree census
- measurements by volunteers and its effect on carbon stock estimates. *Ecol. Appl.* 23: 936-943. 45. R Core Team (2014) R: A language and environment for statistical computing. http://www.r-

Submission PDF

project.org/