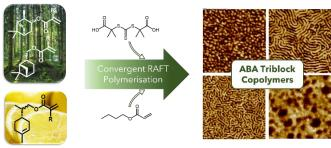
RAFT Polymerisation of Renewable Terpene (Meth)acrylates and the Convergent Synthesis of Methacrylate-Acrylate-Methacrylate Triblock Copolymers

Rachel L. Atkinson,^a Olivia R. Monaghan,^a Matthew Elsmore,^b Paul D. Topham,^c Daniel T. W. Toolan,^d Matthew J. Derry,^c Vincenzo Taresco,^a Robert A. Stockman,^a Davide S. A. De Focatiis,^b Derek J. Irvine,^b Steven M. Howdle*^a

Abstract



✓ Partially and fully renewable polymers ✓ Good elastic and adhesive properties ✓ Synthesised in two steps

Terpenes are ideal candidates for sustainable polymer feedstocks, due to their natural abundance and availability from existing waste streams. Previously, we have shown that a range of terpene(meth)acrylate monomers can be synthesised from the most commonly available terpenes (α -pinene, β -pinenene and limonene) and these readily undergo radical polymerisation. We now report the synthesis of well-defined polymers and precise di- and multiblock copolymer architectures by use of RAFT control. A very wide range of T_g values are observed for the terpene (meth)acrylate homopolymers, from -3 °C for poly(limonene acrylate), up to +168 °C for poly(α -pinene methacrylate), and we exploit these to create renewably-sourced hard-soft block copolymers. We also report the synthesis of difunctional poly(α - and β -pinene methacrylate) macro-RAFT agents and the preparation of ABA triblock copolymers. Promising adhesive properties are observed for a triblock copolymer comprised of poly(α -pinene methacrylate) and poly(butyl acrylate) blocks. A range of fully terpene-based triblock copolymers containing poly(limonene acrylate) soft blocks are also reported.

Introduction

Growing awareness of the negative environmental impacts of fossil fuel usage has led to increased demand for naturally-sourced and renewable alternatives.¹ Derived primarily from biomass, terpenes have been identified as a potential feedstock for sustainable polymer synthesis. These renewably-sourced hydrocarbons are an ideal monomer source, as many are available from existing waste streams.²

Direct polymerisation of terpenes has been attempted using cationic polymerisation, with the most successful being the cationic polymerisation of β -pinene.² The monoterpene that most readily undergoes direct radical polymerisation is myrcene, which was successfully polymerised via reversible addition-fragmentation chain transfer (RAFT) polymerisation up to 9,000 g mol⁻¹, though these reactions only reached low conversions after

a. School of Chemistry, University of Nottingham, University Park Nottingham NG7 2RD, Nottingham, UK.

^{b.}Faculty of Engineering, University Park Nottingham NG7 2RD, Nottingham, UK

^c-Aston Institute of Materials Research, Aston University, Aston Triangle, Birmingham, B4 7ET, UK.

d. Department of Chemistry, The University of Sheffield, Dainton Building, The University of Sheffield, Brook Hill, Sheffield S3 7HF

3 days.³ Conversion was improved by increasing the temperature, but at the cost of increased branching and a broadening of the dispersity.⁴ RAFT copolymerisations of unmodified β -pinene with n-BuA,⁵ methyl acrylate⁶ and acrylonitrile⁷ have also been reported, as have those of both limonene and β -pinene with various maleimides.⁸ Isoprene monomer has also been polymerised via free-radical methods to produce oligomers structuring in greater than 40% yield, in this study both RAFT and catalytic chain transfer polymerisation (CCTP) methods were successfully applied.^{9,10}

In many cases, functionalisation of monoterpenes has been found to increase their potential as monomers. Approaches have included the synthesis of ring structures, which can undergo ring-opening polymerisation (ROP), ^{11–14} or the addition of thiol groups to allow for polycondensation. ^{15–17}

Several terpene-based (meth)acrylate monomers have been reported, and were shown to undergo facile radical polymerisation. Sainz *et al.* described the addition of (meth)acrylate moieties to a terpene double bond via a two-step reaction, consisting of a hydroboration/oxidation step to produce an alcohol intermediate, followed by an esterification (Scheme 1). An alternative route to the synthesis of terpene-derived acrylates was also developed, involving acrylic acid rather than the toxic acryloyl chloride, improving the overall sustainability of the monomer synthesis. More recently, a variety of options for improving the sustainability of the esterification step, for a range of existing terpenoids, have been highlighted by Droesbeke *et al.* A further study by Castagnet *et al.* has also reported the sustainable, enzyme-catalysed syntheses of terpene (meth)acrylates utilising microwave irradiation.²⁰

Scheme 1: General monomer synthesis reaction scheme and chemical structures of six obtained terpene-based monomers produced by Sainz et al.¹⁸

Sainz *et al.* also demonstrated that the polymerisation of these terpene (meth)acrylate monomers could be influenced by varying the quantity of a chain transfer agent (CTA), dodecanethiol. High conversions and molecular weights ranging from $5,000 - 32,000 \text{ g mol}^{-1}$ were observed, depending on the CTA quantity. Each homopolymer exhibited a characteristic glass transition temperature (T_g) ranging from 0 - 145 °C at the molecular weights obtained.

The addition of (meth)acrylate functionality also facilitates the use of reversible deactivation radical polymerisation (RDRP) techniques, such as RAFT, without the need for additional comonomers. The major advantage of using such RDRP techniques is the possibility of forming more complicated polymer architectures, such as (multi)block and star copolymers.^{21,22}

There have been a limited number of examples of the polymerisation of terpene (meth)acrylate homopolymers via RDRP. One approach is single-electron transfer living radical polymerisation (SET-LRP), used

to polymerise both α -pinene acrylate²³ and menthyl acrylate.²⁴ More recently, RAFT polymerisation of terpene (meth)acrylates has also been investigated: Noppalit et al. reported the RAFT polymerisation of tetrahydrogeraniol acrylate²⁵ and also the nitroxide mediated polymerisation (NMP) of tetrahydrogeraniol methacrylate.²⁶ Additionally, Montanari et al. have produced a carvone-derived, tetraol, acrylate monomer, which can be polymerised via RAFT to produce a hydrophilic polymer.²⁷ This was then used in the synthesis of an amphiphilic block copolymer, incorporating a poly(β -pinene acrylate) hydrophobic block.

In this paper, we have developed the polymerisation of the previously reported terpene-based monomers to produce more specialised, bio-based materials, with a focus on di- and triblock copolymers. Hard-soft block copolymers were targeted, in order to exploit the wide range of T_g s exhibited by the poly[terpene (meth)acrylates]. Combining high T_g (hard) blocks with low T_g (soft) blocks should lead to a nanoscale, 3D network of hard and soft domains when phase separated. Such materials are desirable for self-healing, 28 shape-memory polymer applications, 29 and are often used as additives to improve properties such as viscosity, 30 and impact strength. ABA triblock copolymers, where A is a hard block and B is a soft block, have found uses as thermoplastic elastomers (TPEs) and pressure sensitive adhesives (PSAs), 33 depending on their material properties.

Results and Discussion

RAFT Polymerisation of Terpene (Meth)Acrylates

Initially, RAFT homopolymerisations of each of the six (meth)acrylate ((M)A) monomers were conducted using 2-cyano-2-propyl dodecyl trithiocarbonate (CPDT) as the RAFT agent (Scheme 2), which is known to be compatible with both acrylates and methacrylates.³⁴ Homopolymers with molecular weights of 5,000 and 30,000 g mol⁻¹ were targeted, to determine whether RAFT can be used to control the polymerisation at both low and high molecular weights.

Scheme 2: αPMA polymerisation in the presence of CPDT as a RAFT agent.

RAFT polymerisation of the terpene methacrylate monomers resulted in polymers with low molecular weight distributions and M_n values close to those targeted (Table 1). The RAFT polymerisation of both α PMA and β PMA at 65 °C demonstrated good RAFT control, with θ < 1.3 in all cases. A dispersity of less than 1.3 is indicative of a polymerisation proceeding via a controlled mechanism.³⁵ For PLiMA, the refractive index GPC data showed a narrow peak, indicating good RAFT control. However, data from the light scattering detector showed the presence of a very small high molecular weight peak, (Figure S1) which could be due to PLiMA formed via uncontrolled free radical polymerisation, or a high molecular weight branched polymer indicating that the polymerisation was not fully controlled. A potential source of this branching is the cyclic double bond on the pendant group (Scheme 1).

Table 1: Summary of results for the RAFT homopolymerisations of the terpene (meth)acrylate monomers.

Entry	Monomer	Target <i>M</i> _n (g mol ⁻¹)	Conv. (%)ª	M _n (th) ^b (g mol⁻¹)	<i>M</i> n ^c (g mol⁻¹)	M _w ^c (g mol⁻¹)	а
1	αΡΜΑ	5,000	97	4,850	6,100	8,000	1.28
2	αΡΜΑ	30,000	81	24,300	18,800	21,900	1.17
3	βРМА	5,000	99	4,950	6,500	8,000	1.22
4	βΡΜΑ	30,000	93	27,900	28,600	30,700	1.05
5	LiMA	5,000	99	5,000	5,700	7,200	1.14
6	LiMA	30,000	97	29,100	20,700	26,700	1.29
7	αΡΑ	5,000	85	4,250	4,300	4,700	1.10
8	αΡΑ	30,000	99	29,700	28,200	30,400	1.08
9	βΡΑ	5,000	91	4,600	12,400	20,100	1.62
10	βΡΑ	30,000	82	24,600	30,100	40,800	1.35
11	LiA	5,000	90	4,500	13,800	38,200	2.77
12	LiA	30,000	78	23,400	39,500	100,000	2.53
13	LiA (DDMAT)	30,000	74	22,200	58,200	64,700	3.20

^a Calculated by comparing integrals of monomer and polymer peaks in ¹H NMR, ^b calculated from conversion and target M_n , ^c measured by GPC. Each reaction was carried out over 24 h and used CPDT as the RAFT agent (except entry 13 which used DDMAT).

The RAFT polymerisation of α PA (at M_n = 5000 and 30,000 g mol⁻¹) with CPDT exhibited excellent control, with low dispersities (<1.1) and the targeted M_n s being achieved. β PA polymerisation exhibited acceptable RAFT control when targeting 30,000 g mol⁻¹, with M_n and θ values slightly higher than desirable. But when targeting 5,000 g mol⁻¹, the P β PA product was found to have significantly increased M_n and θ values.

Finally, the RAFT homopolymerisation of LiA gave less promising results, with a dispersities above 2.5 at both high and low molecular weights indicating that some branching or minor crosslinking may have occurred. As CPDT is known to be a more appropriate RAFT agent for methacrylates than acrylates, ³⁴ a LiA polymerisation reaction was also carried out using the RAFT agent 2-(dodecylthiocarbonothioylthio)-2-methylpropionic acid (DDMAT), which has a less stable leaving group relative to CPDT and is therefore more suited to acrylate polymerisation. Surprisingly, we observed even poorer chain length control ($M_n = 60,600 \text{ g mol}^{-1}$), a higher dispersity (D = 3.20) and a maximum conversion of 74% was reached, even when the reaction was allowed to continue for 74 hours. The lack of control over the LiA polymerisation may also be due to branching, as described earlier.

Terpene-Derived Hard-Soft Diblock Copolymers

The major benefit of using RDRP techniques such as RAFT, is that they can provide a route to a wide variety of polymer architectures and functionalities. An investigation was therefore carried out to determine if the terpene monomers could be chain extended from a previously synthesised macro-RAFT agent, using the well-understood poly(methyl methacrylate) PMMA as the first block. PMMA macro-RAFT agents (ca. 15,000 g mol⁻¹, D < 1.2) were reinitiated in the presence of each of the six terpene-based monomers, (Scheme 3) with target M_n values of 15,000 g mol⁻¹ for the second block. All three methacrylate monomers were shown to have grown in a controlled manner, to produce diblock copolymers with molecular weights close to the targeted values and D < 1.3 (Table S1, Figure S2). Additionally, it was found that α PA also produced a reasonably well-controlled diblock copolymer with D = 1.31. α PA exhibited an increased α P = 1.48, caused by the low molecular weight shoulder peak which indicated the presence of some dead chains.

In the case of LiA, the use of a PMMA-macro RAFT agent led to a remarkable improvement in the RAFT control of the polymerisation (Figure S2). Chain extension of PMMA with LiA was well-controlled, resulting in a diblock copolymer with $\theta = 1.28$, though the conversion remained low at only 65%. The successful diblock copolymer syntheses confirmed that each of the terpene (meth)acrylate monomers has the potential to be used in the synthesis of block copolymers.

Scheme 3: General synthesis of a polymethacrylate-*b*-polyacrylate diblock copolymer using the RAFT agent CPDT.

However, commercial MMA production is currently not considered to be sustainable, 36 therefore the synthesis of fully renewable diblock copolymers is preferred. RAFT polymerisation has therefore been used to synthesise renewable, terpene-derived block copolymer architectures, with a focus on combining hard and soft blocks. The very wide range of T_g s observed for these poly(terpene (meth)acrylates) allows for the synthesis of fully terpenederived, hard-soft diblock copolymers. The T_g s for each of the homopolymers measured by DMA are highlighted (Table 2).

Table 2: T_g data for each of the terpene (meth)acrylate homopolymers at the highest molecular weights tested. Further data can be found in Table S2.

Polymer	Structure	T _g (°C)	Polymer	Structure	T _g (°C)
ΡαΡΜΑ		168	РβРМА		121
ΡαΡΑ		84	PLiMA		51
РβРА	↑ c c c c c c c c c c c c c c c c c c c	41	PLiA		-3

Some of these T_g values are slightly higher than those reported by Sainz et~al., as some of the polymers had higher molecular weights and additionally, the materials were analysed using dynamic mechanical analysis (DMA), which is known to slightly increase T_g compared to DSC.³⁷ P α PMA and P β PMA are clear choices for a high T_g hard block with values of 168 and 121 °C respectively, while PLiA has the lowest T_g at -3 °C, so could be utilised as a soft block. P β PA exhibited a T_g of 41 °C at 27,000 g mol⁻¹, but it was reported in further work by Sainz, ³⁸ that for a lower M_n of 4,200 g mol⁻¹, the T_g was decreased to -8 °C, ³⁸ opening up the use of short lengths of P β PA as a soft block. The T_g of PLiMA was not previously reported but was found to be 51 °C at M_n = 29,000 g mol⁻¹, measured by DMA. P α PA and PLiMA were not considered for use in hard-soft block copolymers, as their T_g s are in the intermediate range, making them unsuitable as either hard or soft blocks. Thus, from our range of terpenederived monomers, we have the potential for methacrylate hard blocks and acrylate soft blocks. The synthesis of methacrylate-acrylate block copolymers via RAFT polymerisation requires the synthesis of the methacrylate block first, followed by chain extension with the acrylate, and this is driven by the differing reactivities of the two monomers.³⁹

To create these block copolymers, macro-RAFT agents of P α PMA and P β PMA were required. The previous P α PMA and P β PMA homopolymers were obtained after 24 h of polymerisation at 65°C, when the reaction had reached full conversion. However, in order to retain chain-end fidelity and thus ensure that the polymer can be reinitiated and chain extended. It is preferable to stop the polymerisation at well below full conversion, before any significant chain termination has occurred. Some methods of RAFT polymerisation have been optimised to chain extend effectively up to 100% conversion, to solution polymerisation of these previously untested monomers, it was found that taking 60% conversion as an upper limit was the most reliable method of ensuring chain end fidelity.

The β PMA polymerisation targeting an M_n of 30,000 g mol⁻¹ at 65 °C consistently reached 60% conversion, equating to 18,000 g mol⁻¹ in 4-6 hours, with low dispersities. For the equivalent α PMA polymerisation, reproducibility was an issue; initially, the α PMA polymerisation would reach 60% between 5 – 8 h, however some polymerisations would take much longer, exhibiting an extended initiation period of several hours, where no polymer was formed. It was found that increasing the reaction temperature to 75 °C eliminated this issue, and at this temperature, well-defined P α PMA homopolymers were reliably produced in 2.5 – 3 hours.

Initially, P α PMA macro-RAFT agents were chain extended with β PA and LiA, (Table 3). Chain extension of P α PMA with β PA produced a polymer with a θ < 1.3 and the desired molecular weight; GPC data (Figure 2a) show that the peak is slightly broadened relative to the P α PMA peak, suggesting some minor loss of control over the block copolymer synthesis.

 Table 3: Summary of results obtained for hard-soft block copolymers.

Code	Macro-RAFT	M _n (B1) ^c	Monomer	Target M _n	Conv. a	M _n (th) ^b	M _n ^c	M _w ^c	а
	(B1)*	(g mol⁻¹)	(B2)	B2 (g mol ⁻¹)	(%)	(g mol ⁻¹)	(g mol ⁻¹)	(g mol ⁻¹)	
ΡαΡΜΑ- <i>b</i> -ΡβΡΑ	ΡαΡΜΑ1	19,000	βΡΑ	19,000	77	32,000	29,500	38,100	1.29
PαPMA-b-PLiA1	ΡαΡΜΑ2	18,500	LiA	18,500	55	28,700	33,800	43,000	1.27
PαPMA- <i>b</i> -PLiA2	ΡαΡΜΑ2	18,500	LiA	29,200	63	36,900	36,700	59,000	1.61
ΡβΡΜΑ- <i>b</i> -ΡβΡΑ	ΡβΡΜΑ1	22,100	βΡΑ	16,000	88	36,200	38,300	53,900	1.41

PβPMA- <i>b</i> -PLiA1	ΡβΡΜΑ2	24,100	LiA	24,100	54	37,000	34,400	43,200	1.25
PBPMA-b-PLiA2	РВРМА2	24.100	liΔ	42 100	69	52 100	56 600	109 800	1 94

 $^{^{}a}$ Calculated by comparing integrals of monomer and polymer peaks in 1 H NMR, b calculated from conversion and target M_{n} , c measured by GPC, d measured by comparing integrals of the polymer peak associated with each block, via 1 H NMR.

^{*}PαPMA and PβPMA macro-RAFT agent syntheses are detailed in Table S3 **Overlap of integrals in the ¹H NMR spectrum Each chain extension reaction was stopped after 24 h. More details on the macro-RAFT agent syntheses can be found in Table S3.

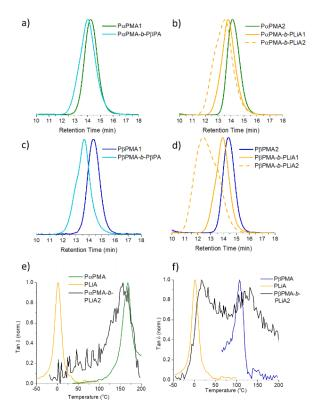


Figure 1: (a-d) GPC traces showing controlled chain extension of P α PMA with (a) β PA and (b) LiA, and of P β PMA with (c) β PA and (d) LiA. e-f) DMA traces for (d) P α PMA-b-PLiA2 and (e) P β PMA-b-PLiA2, overlaid with the DMA traces of the relevant homopolymers (synthesised to full conversion).

LiA chain extension of ca. 10,000 g mol⁻¹ resulted in a well-defined diblock copolymer (P α PMA-b-PLiA1, Figure 1b, Table 3). A longer LiA chain extension of 18,000 g mol⁻¹ showed increased dispersity, indicating chain growth was progressing a less controlled manner (P α PMA-b-PLiA2, Table 3), but θ = 1.61 is still much lower than that obtained for LiA homopolymerisation.

Subsequently, chain extension of the P β PMA macro-RAFT agent was investigated. The T_g of β PMA at 121 °C is lower than that of α PMA at 168 °C, and could offer lower processing temperatures which may be preferred for an application where a very high T_g is not required. Note that this value is still higher than the T_g of petroleum-derived polystyrene at 100°C, a hugely popular polymer used in TPE synthesis. Polystyrene-based triblock copolymers such as polystyrene-block-polybutadiene-block-polystyrene (SBS), have dominated the TPE market for over 50 years.⁴³

LiA and β PA were also chain extended from a P β PMA macro-RAFT agent. GPC results suggest that the chain extension of P β PMA with β PA was less well-controlled than for P α PMA. The dispersity was increased slightly to D = 1.41, though the targeted M_0 was achieved. This can also be observed as a high molecular weight shoulder

peak in the GPC trace (Figure 1c). However, chain extension of P β PMA with LiA to ca. 13,000 g mol⁻¹ proceeded in a similarly well-controlled fashion as for P α PMA, with θ = 1.25 (P β PMA-b-PLiA1, Table 3). Again, a longer chain extension with LiA (28,000 g mol⁻¹) did not occur in a well-controlled manner and only broad dispersity was achieved (P β PMA-b-PLiA2, Table 3).

DMA results were obtained for each of the diblock copolymers; for those containing a P β PA soft block only one peak was observed, indicating a lack of phase separation. This miscibility is likely due to the similarity in the pendant groups of the hard and soft blocks. However, some phase separation was observed for P α PMA-b-PLiA2 and P β PMA-b-PLiA2 (Figures 1e and f). In the case of P β PMA-b-PLiA2, two peaks can clearly be seen in the DMA trace, relating to the T_g s of the hard and soft blocks. The DMA trace for P α PMA-b-PLiA shows a peak that clearly corresponds to the P α PMA hard block. Unusually, a low T_g peak is not seen, though there is a considerable amount of noise in that region. According to the Fox equation:⁴⁴

$$\frac{1}{T_{\rm g}} = \frac{w_1}{T_{\rm g,1}} + \frac{w_2}{T_{\rm g,2}} \tag{1}$$

where $\omega_{\rm l}$ and $\omega_{\rm 2}$ refer to the volume fractions of the hard and soft blocks respectively, with $T_{\rm g,l}$ and $T_{\rm g,2}$ being the corresponding glass transition temperatures for the individual components. If this polymer were fully miscible, a single peak at 66 °C would be expected and this is clearly not the case, indicating that some phase separation has occurred. These observations suggest that such combinations of hard and soft block may be applicable for thermoplastic elastomer applications.

Overall, we have screened these monomers, which had not previously been polymerised via RAFT to show that well defined polymers can be prepared for the majority of the terpene-based monomers. However, the lack of control over the PLiA homopolymerisation and higher molecular weight chain extensions limit its usefulness. Further work to improve the RAFT control of LiA is required if this is to be an easily accessible soft block.

ABA Triblock Copolymers

ABA triblock copolymers are a particularly useful form of hard-soft block copolymer, as they have the potential to exhibit elastomeric properties⁴⁵ and could act as thermoplastic elastomers (TPEs). TPEs with an ABA triblock copolymer structure, incorporating hard methacrylate and soft acrylate blocks, are only effective in the form polymethacrylate-*block*-polyacrylate-*block*-polymethacrylate (i.e. hard-soft-hard), as the soft, central block must bridge two hard domains. This means that it is necessary to use a Z-connected, difunctional RAFT agent, which will synthesise the outer, polymethacrylate blocks first; a method known as a convergent chain growth.³⁹ Unfortunately, there are not currently any commercially available RAFT agents of this type that exhibit good RAFT control over methacrylate polymerisation. S, S-Dibenzyl trithiocarbonate (DBTTC), the most commonly used difunctional RAFT agent, is not suitable for use with methacrylates, due to insufficient radical stabilisation of the leaving groups.⁴⁶

The difunctional RAFT-agent S,S'-bis(α,α' -dimethylacetic acid) trithiocarbonate (BDAT) is a Z-connected RAFT agent that is typically more suited to acrylate polymerisation than methacrylate, but it has been shown to

provide some control over MMA polymerisation under certain conditions.⁴⁷ The reported PMMA was synthesised with higher than expected molecular weights, due to an initial uncontrolled period but after around 10 minutes the polymerisation became controlled and a linear proportionality for M_n as a function of conversion was observed. We have investigated this approach using the terpene methacrylate monomers, speculating that BDAT may provide sufficient control over the α PMA polymerisation to permit the synthesis of triblock copolymers. Initial studies focused on using P α PMA as the hard block (Scheme 4).

HO
$$\left\{\begin{array}{c} 2x \\ \\ \\ \\ \\ \\ \end{array}\right\}$$
HO $\left\{\begin{array}{c} 2x \\ \\ \\ \\ \\ \end{array}\right\}$
HO $\left\{\begin{array}{c} 2y \\ \\ \\ \\ \\ \end{array}\right\}$
HO $\left\{\begin{array}{c} 2y \\ \\ \\ \\ \\ \end{array}\right\}$
HO $\left\{\begin{array}{c} 2y \\ \\ \\ \\ \end{array}\right\}$
HO $\left\{\begin{array}{c} 2y \\ \\ \\ \\ \\ \end{array}$

Scheme 4: General synthesis of a P α PMA-b-PBuA-b-P α PMA triblock copolymer in two steps, using the RAFT agent BDAT.

BDAT was used to synthesise difunctional macro-RAFT agents of P α PMA. Initial attempts resulted in $\mathcal{D}=1.5$ -1.8, suggesting that these polymerisations were not fully RAFT-controlled. The molecular weight was also higher than expected in all cases, often reaching around double the predicted molecular weight, and the relationship to conversion was not consistent (Table S4).

To assess the level of RAFT chain end fidelity in the P α PMA produced in this way, a chain extension reaction was carried out using PBuA, a very commonly used soft block for acrylic TPEs^{48–50} with T_g of ca. -50 °C. P α PMA was reinitiated in the presence of BuA and the polymerisation reached 95% conversion by ¹H NMR. Somewhat surprisingly, GPC results showed that the chain extension occurred in a reasonably well-controlled manner, to produce a P α PMA-b-PBuA-b-P α PMA triblock copolymer, 74 kg mol⁻¹, 23 wt% hard block (denoted as α B α -74-23). The polymer exhibited a minor low molecular weight shoulder peak, but no significant increase in dispersity was observed (Figure 2a) suggesting reasonably good RAFT chain end fidelity of the P α PMA macro-RAFT agent.

Despite the apparent control issues during the macro-RAFT agent synthesis, it seems very possible that polymethacrylate-block-polyacrylate-block-polymethacrylate triblock copolymers can be produced successfully via this convergent RAFT method; the slight loss in molecular weight control in the first step being outweighed by the utility of this new approach. The good RAFT control and high conversion observed in the second step means that it is still possible to target specific molar ratios of blocks and should allow access to specific phase separated morphologies

As discussed earlier, β PMA may also prove viable as a hard block, with a T_g of 121 °C. This lower value could allow significantly lower processing temperatures and may therefore be preferable for applications where extreme temperatures will not be required. A number of β PMA homopolymerisations were carried out using

BDAT as the RAFT agent. As was seen for the equivalent α PMA polymerisations, higher than expected molecular weights were observed, as were dispersities above 1.4 (Table S5)

Two P β PMA macro-RAFT agents were chain extended with PBuA to produce P β PMA-*b*-PBuA-*b*-P β PMA triblock copolymers: β B β -67-25 (Figure 2, Table 4) and β B β -38-23 (Figure S3, Table S7). The targeted PBuA molecular weights for these block copolymers were 50,000 and 30,000 g mol⁻¹ respectively, and both reactions reached high conversions. The GPC traces for each polymer clearly show that chain extension has occurred, but a low molecular weight shoulder peak can be observed in both cases, indicating the presence of some dead chains and causing a slight increase in the dispersity (Figure 3a and 9b).

Table 4: Molecular weight and dispersity data for ABA triblock copolymers containing PβPMA hard blocks and PLiA soft blocks.

Polymer	M _n (block 1)/Đ (kg mol ⁻¹) ^a	M _n (triblock)/Đ (kg mol ⁻¹) ^a	wt% (block 1) (NMR) ^b
αΒα-74-23	17/1.58	74/1.31	23
βΒβ-67-25	17/1.52	55/1.38	25*
αLα	16/1.56	46/2.01	45
βLβ	9/1.47	21/3.21**	**

^aMeasured by GPC, ^bcalculated from ¹H NMR. *Taken from wt% reagents added as >96% conv **Complete overlap of ¹H NMR polymer peaks

– GPC column calibration used as wt% could not be obtained. More detailed results for these polymerisations can be found in Table S6-S7

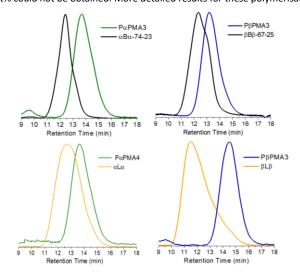


Figure 2: GPC traces for the chain extension of a) P α PMA with BuA, b) P β PMA with BuA, c) P α PMA with LiA and d) P β PMA with LiA. Details for the syntheses of each of the macro-RAFT agents can be found in Table S6.

The limonene acrylate polymer has the lowest T_g of all the terpene acrylates, at -3 °C. PLiA was therefore most promising as a soft block for the synthesis of a fully terpene-derived triblock copolymer. However, LiA homopolymerisation was not well controlled via RAFT, but chain extension from a polymethacrylate macro-RAFT agent gave significantly improved results. To take advantage of this, macro-RAFT agents of P α PMA and P β PMA were chain extended with LiA leading to hard-soft-hard renewably sourced triblock copolymers. Although the LiA polymerisation step did not reach full conversion, stopping at 60-70% for both chain extensions, it was clear that the peak had shifted to lower retention times. In the case of α L α , the peak is broadened (θ = 2.01, Table 4) compared to the macro-RAFT agent, but is still symmetrical. This suggests reasonably good chain end fidelity, as

no significant low molecular weight tailing is observed (Figure 2c), but a lack of control and potentially some branching occurs during the chain extension step. For $\beta L \beta$, the peak has again shifted to lower retention times, but with significant low molecular weight tailing (Figure 2d). This indicates a loss of both control over the LiA chain extension and RAFT chain end fidelity in the macro-RAFT agent which might introduce some homopolymer in the material and this could be detrimental to its elastic recovery. However, additional block A homopolymer (PBPMA) may be less of a concern than additional block B homopolymer (PLiA), since block B is the bridging chain between hard domains.

The chain extension with BuA has proved the most successful. While some LiA chain extension has occurred, the low conversions and high dispersities mean that PLiA needs further optimisation to be investigated fully for use in a TPE. However, we have shown that it is possible to synthesise polymethacrylate-block-polyacrylate-block-polymethacrylate triblock copolymers via a convergent RAFT polymerisation method, with some sacrifice of the dispersity and molecular weight control of the first methacrylate polymerisation. For the remainder of this work, we focus on the behaviour and potential applications of the P α PMA-b-PBuA-b-P α PMA (α B α) materials.

Morphological Characterisation of PαPMA-b-BuA-b-PαPMA (αBα)

Four $\alpha B \alpha$ triblock copolymers were synthesised, each with varying wt% of hard block (Table 5). No significant dispersity increase was observed for each BuA chain extension, though again, some minor low molecular weight shoulder peaks can be seen. (Figure S4). For a series of polymers having the same hard and soft blocks we would expect an increase in the ratio of hard polymer to soft polymer to have a significant effect on the tensile properties of the material.⁵¹

Table 5: Molecular weight and dispersity data for ABA triblock copolymers $P\alpha PMA-b-PBuA-b-P\alpha PMA$ of varying M_n and wt %.

	M _n (PαPMA)/Đ	M _n (triblock)/Đ	wt% (PαPMA)	Dc	Morphology
Polymer	(kg mol ⁻¹) ^a	(kg mol ⁻¹) ^a	(¹H NMR) ^b		
αΒα-74-23	17/1.58	74/1.31	23	33	Sphere/Cylinder
αΒα-64-28	18/1.60	64/1.35	28	41	LAM
αΒα-60-33	18/1.60	60/1.33	33	38	LAM/ inv. cylinder
αΒα-91-42	42/1.66	91/1.63	42	NA	NA

^aMeasured by GPC, ^bcalculated from ¹H NMR data, ^cmeasured by AFM. Additional data for these polymerisations can be found in Table S7, ESI.

AFM studies have been performed on each $\alpha B\alpha$ triblock copolymer to explore the phase-separated morphologies (Figure 3). $\alpha B\alpha$ -74-23 displayed a morphology consisting of small, hard domains with the soft block as the matrix phase. Such a morphology is indicative of being within the spherical or cylindrical regions of the thermodynamic phase diagram. Such morphologies are desirable for TPEs, as the small domains act as physical crosslinks, while still allowing the soft PBuA matrix to be reasonably mobile. A dominant length scale of 33 nm was determined for $\alpha B\alpha$ -74-23, by taking the Fast Fourier Transform (FFT) of the AFM image (Figure 3). Other samples, $\alpha B\alpha$ -64-28 and $\alpha B\alpha$ -60-33, also showed well-defined, phase separated morphologies with dominant

length scales of 41 and 38 nm, respectively. $\alpha B\alpha$ -64-28 appears to have adopted a lamellar type morphology, which may be attributed to either lamellae perpendicularly orientated to the substrate surface or cylinders orientated parallel to the substrate surface. $\alpha B\alpha$ -60-33 showed a similar morphology, but the increased hard polymer content is apparent in the AFM image. Some areas appear to show an inverse cylindrical-type morphology, where soft domains are dispersed in a hard polymer matrix; the opposite of the desired morphology. Finally, $\alpha B\alpha$ -91-42 showed the least well-defined morphology of the four $\alpha B\alpha$ triblock copolymers, and appears to be fully comprised of large soft domains within a hard matrix.




Figure 3: AFM images for each of the synthesised $\alpha B\alpha$ triblock copolymers (height images), with FFTs shown as insert. 1 x 1 μ m area shown. Lighter areas correspond to the P α PMA domains and darker regions correspond to the PBuA domains.

AFM analysis of the phase separated morphologies of the four α B α triblock copolymers are highly surface sensitive, due to both the nature of AFM measurements and the intricacies of thin-film processing in determining morphological evolution towards thermodynamic equilibrium. Complementary small-angle X-ray scattering (SAXS) experiments were performed on bulk, solvent cast samples to provide further insights into the nanoscale behaviour of the α B α triblock copolymers (Figure S5). The SAXS patterns clearly indicate microphase separation in each of the triblock copolymers, but there is insufficient order to be conclusive about the morphology assignment. Tentatively, the α B α -74-23 triblock copolymer appears to show lamellar morphology (a second peak is observed at $2q^*$, where q^* is the primary scattered peak). However, this assignment does not match with that expected for a block copolymer containing 23 wt% of the minor component, where a spherical or cylindrical morphology would be expected (as shown in the AFM), and we cannot rule out the presence of additional peaks (e.g. at $\sqrt{2}$ and $\sqrt{3}$ for bcc spheres or $\sqrt{3}$ for hexagonally packed cylinders) between the relatively broad peaks that are clearly observed. We can conclude that both AFM and SAXS demonstrate that the α B α -[74-23, 64-28 and 91-42] triblock copolymers form phase separated nanomorphologies. Clearly, contributions of both sample processing and the specificity of the morphological technique employed (e.g. surface vs bulk) indicate that these polymers exhibit complex phase behaviour and these will be the subject of future detailed investigations.

Tensile and Adhesive Properties of an α-Pinene-Based Pressure Sensitive Adhesive (PSA).

The previous AFM measurements have demonstrated that $\alpha B\alpha$ -74-23 is capable of forming a desirable morphology for use as a TPE: discrete hard domains dispersed within a soft matrix, so this material was taken forward for mechanical characterisations. Tensile measurements were carried out with engineering stress (σ) and strain (ε) being reported for ease of comparison with tensile data from other sources (Table 6). The averaged tensile data (Figure 4 - circles) shows up to ε = 300% for 8 specimens of $\alpha B\alpha$ -74-23, with an average thickness of 0.623 ± 0.028 mm, where ± represents one standard error. Excellent repeatability between specimens was found up to ~100% strain, above which some deviation occurs. An average ultimate tensile strain ($\varepsilon_{\rm UTS}$), defined as the strain at the ultimate tensile stress ($\sigma_{\rm UTS}$), exceeding 500% was measured for $\alpha B\alpha$ -74-23 (Table 6) at a $\sigma_{\rm UTS}$ of 722 kPa. This behaviour is typical of polyacrylate materials which generally exhibit a higher chain entanglement length than some other typically used soft blocks (such as polybutadiene or polyisoprene), which in turn reduces the density of entanglements in the soft matrix.⁵²

Table 6: Summary of tensile performance for $\alpha B\alpha$ -74-23 and FIX-PRO®, where \pm denotes one standard error.

Material	<mark>σ_{UTS}</mark> (kPa)	ε _{υτς} (%)	<i>E</i> ₅ at 1% (kPa)	<i>E</i> _s at 10% (kPa)	<i>E</i> s at 100% (kPa)	<i>E</i> ₅ at 300% (kPa)	G' at 1 Hz (kPa)
αΒα-74-23	722.0 ± 15.0	504.1 ± 38.4	454.1 ± 43.2	282.9 ± 6.4	138.2 ± 3.0	182.9 ±	906.6
						11.1	
FIX-PRO®	1762.5 ± 165.1	463.2 ± 4.4	230.3 ± 46.2	230.4 ± 27.7	138.7 ± 6.5	139.1 ± 7.9	158.4

At large strains, $\alpha B\alpha$ -74-23 exhibits a small degree of strain hardening, whereas the stiffness of FIX-PRO® remains approximately constant. The behaviour of both elastomers is in line with similar amorphous polymer systems. ^{53,54} In order to better understand the large strain regime, a simple neo-Hookean model with finite extensibility, here implemented as a Gent model, ⁵⁵ was fitted to the data in parallel with a constant flow stress.

$$\sigma = \frac{\sigma_{y}}{\lambda} + G_{R} \left(\lambda - \lambda^{-2} \right) \left(\frac{J_{m}}{J_{m} - \lambda^{2} - \frac{2}{\lambda} + 3} \right)$$
 (2)

where σ_y is the flow (yield) stress, λ is the stretch, G_R is the strain-hardening modulus, and $J_m = \lambda_{max}^2 + 2/\lambda_{max} - 3$, where λ_{max} is the limiting extensibility in uniaxial tension. A high quality of fit to the experimental data ($R^2 > 0.99$) was achieved by the model, confirming its applicability, and producing the parameters provided in Table 7. The two materials exhibit similar G_R , indicating a comparable density of network constraints, while λ_{max} values for $\alpha B \alpha - 74 - 23$ were on average 30% lower than for the commercial FIX-PRO. In both cases flow stresses were found to be small.

Table 7: Modified Gent model fitting parameters obtained for $\alpha B \alpha$ -74-23 and FIX-PRO® tensile result, where \pm denotes one standard error.

Material	G _R (kPa)	<mark>σ_y (kPa)</mark>	<mark>J</mark> m	$\lambda_{ ext{max}}$	R ²

<mark>αΒα-74-23</mark>	68.3 ± 1.4	6.4 ± 1.0	16.9 ± 1.2	4.4 ± 0.1	0.9979 ± 0.0006
FIX-PRO®	66.8 ± 3.2	13.6 ± 1.8	35.7 ± 0.8	6.2 ± 0.1	0.9987 ± 0.0002

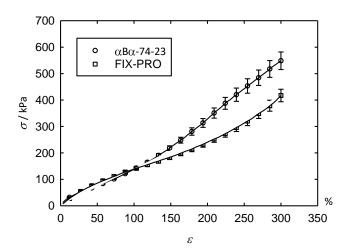


Figure 4: Average tensile performance for $\alpha B\alpha$ -74-23 and FIX-PRO® are given as squares and circles respectively, showing similar tensile performance up to 120% strain. Error bars denoting \pm one standard error at symbols are given for clarity, with lines through data representing the full curve in each case.

The films of αBα-74-23 used in the tensile measurements were observed to adhere well to many substrates, and the tack was observed to be lasting. This is not surprising as this type of soft, acrylic TPE material is well-suited for use as a PSA, and can offer improvement over some of the more common types. It is known that soft, acrylic polymers behave well as PSAs,^{56–58} however these typically require a cross-linked chemical structure to prevent creep, making them difficult to reprocess and recycle. A number of materials of this type have been synthesised from terpene (meth)acrylate monomers. Examples of this include tetrahydrogeraniol acrylate-based polymers from Baek et al., one combined with menthyl acrylate,⁵⁹ and a separate combined with isobornyl methacrylate.⁶⁰ A recent paper by Droesbeke et al. has utilised tetrahydrogeraniol, citronellol, menthol and isoborneol (meth)acrylate monomers, in the emulsion polymerisation of waterborne PSAs.⁶¹

TPE triblock copolymers such as SBS offer a recyclable alternative, however, for these materials to be useful as PSAs, they require the addition of a tackifier to induce sufficient wettability to a substrate and improve adhesive performance.⁶²

Alternatively, the polyterpene acrylic TPE we have developed can be effectively melted or dissolved and reprocessed, and the low modulus and high wettability of the acrylic polymers eliminate the need for any additional tackifier. Furthermore, polyterpene resins are desirable for use in adhesives due to their intrinsic tackiness and have found application as tack modifiers in hot melt and pressure sensitive adhesives for this reason.⁶³

To assess the potential application as a PSA, the mechanical properties of the novel material were compared to those of a commercial PSA, FIX-PRO®. 7 specimens of FIX-PRO® with an average thickness of 0.923 ± 0.038 mm were tested in the same way for comparison, showing comparable performance to the terpene material below

120% strain (Figure 4 - squares). Tensile data for the individual specimens can be found in Figure S6 and Figure S7, for α B α -74-23 and FIX-PRO® respectively. On average, α B α -74-23 exhibited a lower σ_{UTS} than the commercial elastomer by a factor of 2.44, but showed a slightly greater ε_{UTS} , by a factor of 1.09. Owing to the non-linear nature of the tensile data for these elastomeric materials, a secant modulus (E_s) has been determined at 1%, 10%, 100% and 300% strain for the purpose of direct comparison between the stiffnesses of α B α -74-23 and FIX-PRO®, as provided in Table 6. E_s at 10% and 100% strains were found to be very similar in magnitude. At large strains, where ε = 300%, a difference in stiffness of 23.9% was observed, with the α B α -74-23 being stiffer than the FIX-PRO®. Based on these results, it can be concluded that under the degree of tensile deformations typically experienced during removal from a backing film and application to a surface, where strains are likely to be small; of the order of <100%, the terpene-based elastomer behaves sufficiently similarly to the benchmark commercial material to infer suitability to this target application.

To assess the potential of this material as a PSA, probe tack adhesion testing was carried out for 3 specimens of $\alpha B\alpha$ -74-23 and 5 specimens of FIX-PRO®, the results of which are presented in Table 6. Figure 5 shows measurements of force during probe separation as a function of the displacement normalised by thickness at 0 N loading for $\alpha B\alpha$ -74-23 and FIX-PRO®. A peak adhesive force of 4.33 ± 0.21 N was observed for $\alpha B\alpha$ -74-23, which is comparable to that observed for the commercial material, with an average peak force of 4.49 ± 0.13 N. The actual displacement at peak force was found to be lower for $\alpha B\alpha$ -74-23 than for FIX-PRO®, but when normalised by the specimen thickness, both materials exhibit similar adhesion behaviour. Representative force-displacement results for single specimens of $\alpha B\alpha$ -74-23 and FIX-PRO® are also provided to full detachment in Figure 6, showing complete failure of the adhesive bond. The work of adhesion was determined via numerical integration as W = 69.3 and 39.5 kJ m⁻³ respectively for $\alpha B\alpha$ -74-23 and FIX-PRO®. This indicates that almost double the energy is required to cause failure of the adhesive bond for the novel elastomer compared with the commercial material.

Dynamic shear measurements performed at 25 °C on both materials showed no presence of an intersection in the elastic and viscous shear moduli within a frequency range of 0.01 - 10 Hz, indicating that structural relaxation does not occur at typical adhesive application timescales when operating under ambient conditions. The elastic shear modulus (G') was found to be greater for $\alpha B \alpha$ -74-23 than for FIX-PRO® by a factor of 5.72 at an oscillation frequency of 1 Hz (Table 6), showing some difference in the small-strain behaviour as indicated by the tensile measurements.

Whilst further investigation into the influence of adhesive dwell time, application force and substrate conditions are required to verify specific application suitability, the findings based on these preliminary assessments are promising. The similarity of both tensile and adhesive properties between the terpene-derived material and a commercial PSA highlight the potential for these novel copolymers as renewable alternatives to existing oil-based adhesives.

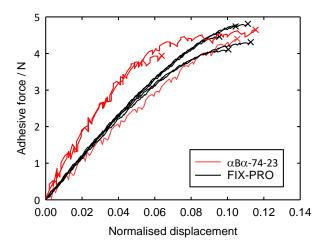


Figure 5: Adhesive probe tack force as a function of displacement normalised by specimen thickness, for 3 specimens of $\alpha B\alpha$ -74-23 and for 5 specimens of FIX-PRO®. Crosses indicate failure properties for both materials.

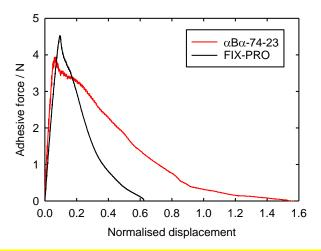


Figure 6: Representative probe adhesion results for single specimens of $\alpha B\alpha$ -74-23 and FIX-PRO® to full detachment. $W = 69.3 \text{ kJ m}^{-3}$ for $\alpha B\alpha$ -74-23, and 39.5 kJ m⁻³ for FIX-PRO® were determined from the areas under the curves.

Conclusions

A range of homopolymers and block copolymers of terpene-derived (meth)acrylates have been synthesised via RAFT polymerisation. The pinene methacrylates were shown to polymerise well and act as macro-RAFT agents, while LiMA and the terpene acrylates were polymerised with varying degrees of RAFT control. Chain extension of these macro-RAFT agents with P β PA and PLiA (extensions of 10-18,000 g mol⁻¹) were successful, with targeted molecular weights reached and reasonably low dispersities observed. Some loss of control was observed for longer PLiA chain extensions, and further work is required to establish full RAFT control. The difunctional, Z-connected RAFT agent, BDAT, was then employed to synthesise ABA triblock copolymers with the potential to act as TPEs and PSAs. This method was successfully used to synthesise P α PMA-b-PBuA-b-P α PMA triblock copolymers with reasonable dispersities in two steps. We have also begun to extend this method to

include the additional monomers βPMA and LiA, creating partially and fully renewable, terpene (meth)acrylate polymers, with varying levels of RAFT control achieved.

The morphologies of a number of PαPMA-*b*-PBuA-*b*-PαPMA triblock copolymers, at varying hard:soft polymer ratios, have been investigated. The material with the most promising structure was taken forward for further measurements, and was found to demonstrate good tensile properties and adhesive behaviour, comparable to a commercial PSA.

Experimental

Materials

Monomers α PMA and α PA were obtained from Cornelius Specialities and the inhibitor was removed from both via an alumina column prior to use. β -Pinene and limonene-based monomers were synthesised following a literature method. For monomers methyl methacrylate (MMA, 99% ProSciTech) butyl acrylate (BuA, 99% BASF), the inhibitor was removed via an alumina column prior to use. The RAFT agent, S,S'-bis(α , α '-dimethyl- α ''-acetic acid)-trithiocarbonate (BDAT), was synthesised following a literature method. Alborated 2,2-Azobis(2-methylpropionitrile) (AIBN, 98% Sigma Aldrich) was recrystallised twice before use. All other reagents were purchased from Sigma-Aldrich and used as purchased. Details can be found in the supplementary information.

Characterisation

Nuclear Magnetic Resonance (¹H NMR) spectra were obtained on a Bruker Avance III HD 400MHz. Samples were dissolved in deuterated chloroform (CDCl₃).

Gel Permeation Chromatography

Gel permeation chromatography (GPC) was used to acquire molecular weight and dispersity data for the polymers. An Agilent 1260 infinity multidetector SEC system, with a multi angle light scattering detector (MALS, Wyatt, Optilab Dawn 8+), was coupled to a Viscometer (Wyatt, ViscoStar-2) and a differential refractometer (DRI, Agilent 1260) for sample detection. The columns used were 2 x Agilent PLGEL 5 μ m Mixed D (7.5 mm x 300 mm) and a PLGEL 5 μ m guard column (7.5 mm x 50 mm). The mobile phase was THF at 1 mL/min at 40 °C. A known refractive index increment (dn/dc) value of 0.067 mL/g was used for PBuA.⁶⁵

dn/dc values were measured for the poly(terpene(meth)acrylates) and were as follows: P α PMA – 0.106 g mol⁻¹, P β PMA – 0.107 mL/g, PLiA – 0.085 mL/g, PBuA – 0.084 mL/g. For block copolymers, the dn/dc was determined using the following equation:²⁶

$$\frac{d\mathbf{n}}{d\mathbf{c}}_{(P1,b-P2)} = m_{(P1)} \frac{d\mathbf{n}}{d\mathbf{c}}_{(P1)} + m_{(P2)} \frac{d\mathbf{n}}{d\mathbf{c}}_{(P2)}$$
(3)

A standard column calibration (12 x PMMA standards across a range of M_n = 1,000 - 400,000 g mol⁻¹) was used to calculate the molecular weights of PMMA and PMMA-based homopolymers. The dn/dc value of LiMA was not found, so PLiMA was also compared to PMMA standards. All polymers below 10,000 g mol⁻¹ were compared to PMMA standards, as below this length the light scattering data are less accurate. P α PMA homopolymers were measured by comparison with PMMA standards, as the values obtained from light scattering were inconsistent.

Dynamic Mechanical Analysis (DMA) was carried out on a Triton Technology DMA (TTDMA) (now Mettler Toledo DMA1) using the powder pocket accessory. Approximately 40 mg of sampled was added to the powder

pocket and measured at 1 and 10 Hz in single cantilever bending geometry between -100 to 250 °C, or a narrower temperature window, depending on the region of interest. T_g values were taken from the peak in the tan δ curve at 1 Hz.

Atomic Force Microscopy (AFM) measurements were conducted on a Dimension FastScan AFM (Bruker Corporation), working in PeakForce quantitative nanomechanical property (PF-QNM) mode in air with an RTESPA-150 silicon probe (spring constant = 2.44 N m⁻¹) Samples were prepared by dissolving 30 mg of polymer in 1 mL of toluene, then spin coating the solution onto a silicon wafer at 1,500 rpm for 30 s. The resulting thin films were annealed at 180 °C for 24 hours, after which the oven was turned off and allowed to cool slowly to room temperature

Free Polymer Films were prepared by solution casting circa 20 wt% solutions of polymer in THF onto an ETFE frame. An amount of approximately 1 g of polymer was used per 10 cm² of the ETFE frame, as this was found to give a film thickness of around 0.5 mm, which was suitable for mechanical testing. The frame and solution were covered with foil, and the solvent was allowed to evaporate over 24 hours. The frame and polymer were placed in a vacuum oven at 25 °C for at least 3 days to remove all traces of solvent.

Small-Angle X-ray Scattering (SAXS) analyses were performed on copolymer films prepared via solvent casting from solutions (20 wt%) in THF. SAXS patterns were recorded at a synchrotron source (Diamond Light Source, station I22, Didcot, UK) using monochromatic X-ray radiation (X-ray wavelength $\lambda = 0.999$ Å, with scattering vector q ranging from 0.003 to 0.25 Å⁻¹, where $q = 4\pi \sin \vartheta/\lambda$ and ϑ is one-half of the scattering angle) and a 2D Pilatus 2M pixel detector (Dectris, Switzerland). Scattering data were reduced utilising standard routines available at the beamline.⁶⁶

Mechanical Testing

The dried films were peeled off the ETFE sheet, and cut into strips of 5 × 25 mm² using a pair of parallel razor blades for the purpose of tensile testing, or into an 8 mm diameter disc using a steel punch for the purpose of probe adhesion testing or rheometry. Specimens dimensions were determined using a combination of thickness gauge measurements and optical scanning followed by ImageJ analysis. All mechanical and rheological testing was carried out using an MCR302 Anton Paar rheometer.

Dynamic shear rheometry was conducted using an 8 mm diameter parallel plate measuring system and temperature-controlled CTD450 oven coupled to a water recirculation cooling unit. Specimens were subjected to a compressive normal force of 25 N for 5 minutes to ensure full contact with the measuring plates, prior to commencing an isothermal frequency scan across 0.01 - 10 Hz at a strain amplitude of 0.1% under fixed gap conditions, maintaining contact between the specimen and plates.

For the purpose of tensile testing, a twin-drum Sentmanat Extensional Rheometry (SER) fixture with a fixed distance of 12.72 mm between the drums was employed in conjunction with the rheometer, applying a true strain rate of $0.03 \, \text{s}^{-1}$ until specimen failure. For adhesion probe experiments, an Anton Paar disposable aluminium rheometry plate with an average surface roughness of Ra = $0.8 \, \mu \text{m}$ was machined to a diameter of $5.8 \, \text{mm}$. The probe was fixed to the rheometer measuring system and brought into contact with the elastomer at a speed of $10 \, \mu \text{m} \, \text{s}^{-1}$ until a normal force of $10 \, \text{N}$ was registered. The $10 \, \text{N}$ force was maintained for $1 \, \text{minute}$,

then the probe was retracted at a speed of 1.25 μ m s⁻¹ until the peak adhesive force was achieved. All mechanical testing was carried out at room temperature (22.56 \pm 0.36 °C).

RAFT Homopolymerisations

The RAFT agent, 2-Cyano-2-propyl dodecyl trithiocarbonate (CPDT) (varying mol%) and AIBN (0.2 mol% of CPDT) were completely dissolved in toluene (1 mL), with the required monomer (1 g). The oxygen was removed from the reaction mixture via 3 freeze-pump-thaw cycles. The reaction mixture was then heated to 65 °C (75 °C for α PMA polymerisation where stated) for 24h or until the desired conversion was reached. The reaction was terminated by exposure to air and the resultant polymers were purified by dissolving the reaction mixture in a minimum of THF and precipitating into ice cold methanol, filtered using Buchner filtration and dried in a vacuum oven. The reaction was monitored via 1 H NMR, and the resultant polymers were analysed by 1 H NMR, GPC and DMA.

Block Copolymer Synthesis via RAFT

A series of macro-RAFT agents were synthesised via the homopolymerisation method described above. The macro-RAFT agent polymerisations were terminated below 60% conversion to retain chain end fidelity. The reactions were monitored using ¹H NMR and when nearing 60% conversion, the reaction mixture was exposed to air, quenching the radicals and terminating the reaction. Ratios of macro-RAFT agent to monomer were determined by the required molecular weight of the second block. A representative procedure was as follows: limonene acrylate (0.125 g, 0.6 mmol), PαPMA macro-RAFT agent (0.5 g, 0.0179 mmol) and AIBN (0.9 mg, 0.00357 mmol) were dissolved in toluene (3 mL) and transferred to a Schlenk tube. The reaction mixture underwent 3x freeze-pump-thaw cycles to remove any oxygen and was then heated to 65°C. The reaction was monitored with ¹H NMR and terminated at >95% conversion. The resultant PαPMA-*b*-PLiA block copolymer was purified via precipitation from THF into ice cold methanol.

When synthesising triblock copolymers, the macro-RAFT agent synthesis was carried out on a x5 scale, using BDAT as a difunctional RAFT agent. As a result of this scale up 2-3 precipitation steps were required to remove all unreacted monomer. The chain extensions were then carried out as for the diblock copolymers. The final triblock copolymers were analysed with ¹H NMR, GPC and DMA, and in some cases AFM and SAXS.

References

- 1 R. A. Sheldon, *Green Chem.*, 2014, **16**, 950–963.
- 2 M. R. Thomsett, R. A. Stockman, T. E. Storr, S. M. Howdle and O. R. Monaghan, *Green Mater.*, 2016, **4**, 115–134.
- 3 J. Hilschmann and G. Kali, Eur. Polym. J., 2015, **73**, 363–373.
- 4 N. Bauer, J. Brunke and G. Kali, ACS Sustain. Chem. Eng., 2017, 5, 10084–10092.
- 5 A. L. Li, X. Y. Wang, H. Liang and J. Lu, React. Funct. Polym., 2007, **67**, 481–488.
- 6 Y. Wang, A.-L. Li, H. Liang and J. Lu, *Eur. Polym. J.*, 2006, **42**, 2695–2702.
- 7 A. L. Li, X. Y. Wang, H. Liang and J. Lu, J. Polym. Sci. Part A Polym. Chem., 2009, 47, 5954–5966.
- 8 M. Matsuda, K. Satoh and M. Kamigaito, *J. Polym. Sci. Part A Polym. Chem.*, 2013, **51**, 1774–1785.

- 9 J. Li, J. El Harfi, S. M. Howdle, K. Carmichael and D. J. Irvine, *Polym. Chem.*, 2012, **3**, 1495–1501.
- 10 K. Adlington, J. El Harfi, J. Li, K. Carmichael, J. A. Guderian, C. B. Fox and D. J. Irvine, *Biomacromolecules*, 2016, **17**, 165–172.
- 11 H. C. Quilter, M. Hutchby, M. G. Davidson and M. D. Jones, *Polym. Chem.*, 2017, **8**, 833–837.
- 12 J. R. Lowe, M. T. Martello, W. B. Tolman and M. A. Hillmyer, *Polym. Chem.*, 2011, **2**, 702–708.
- N. Oberleitner, A. K. Ressmann, K. Bica, P. Gärtner, M. W. Fraaije, U. T. Bornscheuer, F. Rudroff and M. D. Mihovilovic, *Green Chem.*, 2017, **19**, 1–5.
- O. Hauenstein, M. Reiter, S. Agarwal, B. Rieger and A. Greiner, Green Chem., 2016, 18, 760–770.
- 15 M. Claudino, J.-M. Mathevet, M. Jonsson and M. Johansson, Polym. Chem., 2014, 5, 3245–3260.
- 16 M. Firdaus, L. Montero De Espinosa and M. A. R. Meier, *Macromolecules*, 2011, 44, 7253–7262.
- 17 M. Firdaus and M. A. R. Meier, *Green Chem.*, 2013, **15**, 370–380.
- 18 M. F. Sainz, J. A. Souto, D. Regentova, M. K. G. Johansson, S. T. Timhagen, D. J. Irvine, P. Buijsen, C. E. Koning, R. A. Stockman and S. M. Howdle, *Polym. Chem*, 2016, **7**, 2882–2887.
- 19 M. A. Droesbeke and F. E. Du Prez, ACS Sustain. Chem. Eng., 2019, **7**, 11633–11639.
- T. Castagnet, G. Aguirre, J. M. Asua and L. Billon, ACS Sustain. Chem. Eng., 2020, 8, 7503–7512.
- 21 D. J. Keddie, Chem. Soc. Rev., 2014, 43, 496–505.
- 22 R. T. A. Mayadunne, J. Jeffery, G. Moad and E. Rizzardo, *Macromolecules*, 2003, **36**, 1505–1513.
- N. Bensabeh, A. Moreno, A. Roig, O. R. Monaghan, J. C. Ronda, V. Cádiz, M. Galià, S. M. Howdle, G. Lligadas and V. Percec, *Biomacromolecules*, 2019, **20**, 2135–2147.
- N. Bensabeh, J. C. Ronda, M. Galià, V. Cádiz, G. Lligadas and V. Percec, *Biomacromolecules*, 2018, **19**, 1256–1268.
- 25 S. Noppalit, A. Simula, N. Ballard, X. Callies, J. M. Asua and L. Billon, *Biomacromolecules*, 2019, **20**, 2241–2251.
- 26 S. Noppalit, A. Simula, L. Billon and J. M. Asua, *Polym. Chem*, 2020, **11**, 1151–1160.
- U. Montanari, V. Taresco, A. Liguori, C. Gualandi and S. M. Howdle, *Polym. Int.*, , DOI:10.1002/pi.6096.
- 28 R. K. Bose, M. Enke, A. M. Grande, S. Zechel, F. H. Schacher, M. D. Hager, S. J. Garcia, U. S. Schubert and S. van der Zwaag, *Eur. Polym. J.*, 2017, **93**, 417–427.
- 29 J. H. Yang, B. C. Chun, Y. C. Chung and J. H. Cho, *Polymer (Guildf).*, 2003, **44**, 3251–3258.
- 30 S. Kcki, C. Bogacs and L. Bog, Die Angew. Makrornolekulare Chernie, 1997, 245, 183–191.
- 31 J. Markarian, *Plast. Addit. Compd.*, 2004, **6**, 46–49.
- 32 W. Wang, W. Lu, A. Goodwin, H. Wang, P. Yin, N. G. Kang, K. Hong and J. W. Mays, *Prog. Polym. Sci.*, 2019, **95**, 1–31.
- J. Shin, M. T. Martello, M. Shrestha, J. E. Wissinger, W. B. Tolman and M. A. Hillmyer, *Macromolecules*, 2011, **44**, 87–94.
- RAFT: Choosing the Right Agent to Achieve Controlled Polymerization, Sigma Aldrich, http://www.sigmaaldrich.com/technical-documents/articles/materials-science/polymer-science/raft-polymerization.html, (accessed June 2020).
- 35 S. Perrier, *Macromolecules*, 2017, **50**, 7433–7447.

- 36 M. J. Darabi Mahboub, J. L. Dubois, F. Cavani, M. Rostamizadeh and G. S. Patience, *Chem. Soc. Rev.*, 2018, **47**, 7703–7738.
- D. M. O'Brien, R. L. Atkinson, R. Cavanagh, A. A. C. Pacheco, R. Larder, E. Krumins, A. J. Haddleton, C. Alexander, R. A. Stockman, S. M. Howdle and V. Taresco, *Eur. Polym. J.*, 2020, **125**, 109516.
- 38 M. F. Sainz, PhD thesis, University of Nottingham, 2016.
- 39 D. J. Keddie, G. Moad, E. Rizzardo and S. H. Thang, Macromolecules, 2012, 45, 5321–5342.
- 40 D. J. Keddie, *Chem. Soc. Rev.*, 2014, **43**, 496–505.
- 41 G. Gody, T. Maschmeyer, P. B. Zetterlund and S. Perrier, Nat. Commun., 2013, 4, 2505.
- 42 G. Gody, T. Maschmeyer and P. B. Zetterlund, *Macromolecules*, 2014, **47**, 639–649.
- 43 A.-V. Ruzette and L. Leibler, *Nat. Mater.*, 2005, **4**, 19–31.
- 44 T. G. Fox, Bull. Am. Phys. Soc., 1956, 1, 123.
- 45 R. J. Spontak and N. P. Patel, Curr. Opin. Colloid Interface Sci., 2000, 5, 333–340.
- 46 L. G. Williams, K. Sullivan and J. Tsanaktsidis, Select RAFT Agents for Making Well-Defined Functionalized Polymers, https://www.sigmaaldrich.com/technical-documents/articles/technology-spotlights/raft-agents-for-functionalized-polymers.html, (accessed June 2020).
- 47 J. Ma and H. Zhang, *Macromol. Res.*, 2014, **23**, 67–73.
- 48 Y. Luo, X. Wang, Y. Zhu, B. G. Li and S. Zhu, *Macromolecules*, 2010, **43**, 7472–7481.
- 49 S. Wang, L. Shuai, B. Saha, D. G. Vlachos and T. H. Epps, ACS Cent. Sci., 2018, 4, 701–708.
- 50 X. Fu, Y. Yuan, X. Chen, Y. Xiao, J. Wang, C. Zhou and J. Lei, *J. Appl. Polym. Sci.*, 2017, **134**, 1–7.
- G. Holden, in *Encyclopedia of Polymer Science and Technology*, John Wiley & Sons, Inc., Hoboken, NJ, United States, 2010.
- W. Lu, Y. Wang, W. Wang, S. Cheng, J. Zhu, Y. Xu, K. Hong, N. G. Kang and J. Mays, *Polym. Chem.*, 2017,8, 5741–5748.
- 53 C. C. W. J. Clarijs and L. E. Govaert, J. Polym. Sci. Part B Polym. Phys., 2019, 57, 1001–1013.
- 54 S. Bahadur, *Polym. Eng. Sci.*, 1973, **13**, 266–272.
- 55 A. N. Gent, Rubber Chem. Technol., 1996, **69**, 59–61.
- 56 R. Vendamme, N. Schüwer and W. Eevers, *J. Appl. Polym. Sci.*, 2014, **131**, 8379–8394.
- 57 N. Karyu, M. Noda, S. Fujii, Y. Nakamura and Y. Urahama, J. Appl. Polym. Sci., 2016, 43639, 1–11.
- 58 X. Zhang, H. Liu, L. Yue, Y. Bai and J. He, *Polym. Bull.*, 2019, **76**, 3093–3112.
- 59 S. S. Baek and S. H. Hwang, *Eur. Polym. J.*, 2017, **92**, 97–104.
- 60 K. Y. Cho, A. Cho, H. J. Kim, S. H. Park, C. M. Koo, Y. J. Kwark, H. G. Yoon, S. S. Hwang and K. Y. Baek, *Polym. Chem.*, 2016, **7**, 7391–7399.
- 61 M. A. Droesbeke, A. Simula, J. M. Asua and F. E. Du Prez, *Green Chem.*, 2020, **22**, 4561–4569.
- S. C. Temin, in *Handbook of Adhesives*, ed. I. Skeist, Springer US, Boston, MA, 3rd Ed., 1990, pp. 641–633.
- NPCS Board of Consultants & Engineers, in *The Complete Book on Adhesives, Glues & Resins Technology*, 2016, pp. 146–175.
- 64 J. T. Lai, D. Filla and R. Shea, *Macromolecules*, 2002, **35**, 6754–6756.

- 65 S. Mori and H. G. Barth, *Size Exclusion Chromatography*, Springer Berlin Heidelberg, New york, 1999.
- B. R. Pauw, A. J. Smith, T. Snow, N. J. Terrill and A. F. Thünemann, *J. Appl. Crystallogr.*, 2017, **50**, 1800–1811.